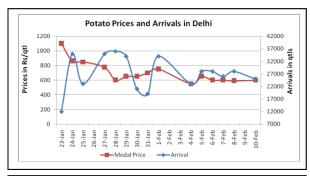
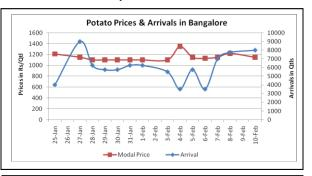
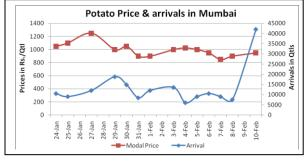
Potato Fundamentals:

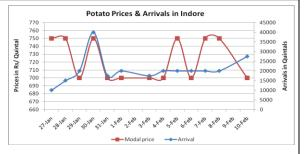
- Steady to weak sentiment reported in Potato domestic market on Monday.
- In Mumbai Potato new crop arrivals started coming to the market.
- However in other market producers were not releasing their stocks at lower prices level.
- In Delhi, modal prices of potatoes are hovering in the range of Rs 500-Rs 600/ quintal due to higher arrivals from producing regions.
- Sources revealed that, few parts of Farrukhabad district have been affected by Blight disease.
- In Agra (U.P) mandal, potato crop harvesting is expected to be less by 15-20% ahead though the area is similar to last year.

Potato Wholesale Prices & Arrivals trend in Consumption Centers









(Source: AGRIWATCH)

Potato Prices & Arrivals in major Mandis as on 10.2.2014

| Mandis | Burdwan(W.B) | Khandauli | Farrukhabad | Kanpur | Indore | Tarkeshwar(W.B) | Bangalore |
|-----------------|--------------|-----------|-------------|---------|---------|-----------------|-----------|
| Price (Rs./Qtl) | NA | 600-700 | 500-600 | 500-700 | 500-900 | 670 | 1100-1200 |
| Arrivals (Qtl) | NA | 13500 | 20000 | 30000 | 27500 | NA | 8000 |

Potato Prices & Arrivals in major Mandis as on 8.2.2014

| Mandis | Burdwan(W.B) | Khandauli | Farrukhabad | Kanpur | Indore | Tarkeshwar(W.B) | Bangalore |
|-----------------|--------------|-----------|-------------|---------|----------|-----------------|-----------|
| Price (Rs./Qtl) | Closed | 700-750 | 600 | 600-700 | 500-1000 | Closed | 1120-1320 |
| Arrivals (Qtl) | Closed | 11700 | 20000 | 20000 | 20000 | Closed | 7750 |

(Source: Agriwatch)





Potato Futures Analysis: (As on 11th Feb 2014)

| | Exchange | Expiry Date | Today's | Previous | Net Change | Today's | Previous Day | Change |
|--------|----------|-------------|-------------|-------------|------------|----------|----------------------|--------|
| | | | Close Price | Close Price | | Open | Open Interest | |
| | | | | | | Interest | | |
| POTATO | MCX | 31-Mar-14 | 1114.00 | 1102.40 | 11.60 | 27630 | 27795 | -165 |
| POTATO | MCX | 30-Apr-14 | 1157.00 | 1142.10 | 14.90 | 16125 | 16335 | -210 |
| POTATO | MCX | 30-May-14 | 1195.50 | 1183.00 | 12.50 | 22500 | 22590 | -90 |
| POTATO | MCX | 30-Jun-14 | 1224.90 | 1224.00 | 0.90 | 2520 | 2505 | 15 |

(Source: MCX)

Daily Price Chart of MCX- Agra March Contract:



(Source: Agriwatch)

Candlestick chart pattern reveals bullish trend in the market, however prices may correct at this level. RSI is moving up in neutral zone indicates prices may go up in the market. Volumes remain average. Prices may take support at Rs 1090/- quintal in short term. Expected Price range may vary in the range of Rs 1090 - 1132/ quintal.





Market Intelligence System

Daily Potato Report

11 February 2014

Potato Prices in major markets - Wholesale vs. Retail as on 10 February 2014

| S.No. | Centre | Min.Price | Max.Price | Model Price | Retail Price | |
|-------|------------|-----------|-----------|-------------|--------------|--|
| S.NO. | Centre | (Rs/QtI) | (Rs/QtI) | (Rs/QtI) | (Rs/QtI) | |
| 1 | AHMEDABAD | 500 | 800 | 650 | 1000 | |
| 2 | AMRITSAR | 650 | 750 | 700 | 1000 | |
| 3 | BANGALORE | 1000 | 1200 | 1050 | 1600 | |
| 4 | CHANDIGARH | 500 | 700 | 600 | 1000 | |
| 5 | CHENNAI | 1200 | 1600 | 1400 | 2200 | |
| 6 | DELHI | 560 | 1080 | 820 | 1400 | |
| 7 | GANGATOK | 1200 | 1600 | 1500 | 2200 | |
| 8 | JAIPUR | 700 | 800 | 760 | 1200 | |
| 9 | JAMMU | 700 | 800 | 750 | 1200 | |
| 10 | KOLKATA | 720 | 740 | 730 | 950 | |
| 11 | LUCKNOW | 680 | 750 | 715 | 1000 | |
| 12 | MUMBAI | 800 | 1300 | 1050 | 1500 | |
| 13 | MUMBAI | 1100 | 1300 | 1200 | 1500 | |
| 14 | NASIK | 900 | 1100 | 1010 | 1300 | |
| 15 | PATNA | 700 | 800 | 750 | 1100 | |
| 16 | PUNE | 900 | 1200 | 1100 | 1500 | |
| 17 | RANCHI | 700 | 875 | 780 | 1200 | |
| 18 | SURAT | 500 | 600 | 550 | 1200 | |
| 19 | TRIVENDRUM | 1700 | 2000 | 1800 | 2500 | |

(Source: State Civil Supplies Dept)

Disclaimer

The information contained in this document has been compiled by Agriwatch from sources believed to be reliable, such as NHB, Agmarknet, etc. and directly from traders in mandis. However, users of this data are requested to use the information with due caution and crosscheck with other sources. This document is not, and should not be construed as an offer to sell or buy any commodities. This document may not be reproduced, distributed or published without the express consent of SFAC



