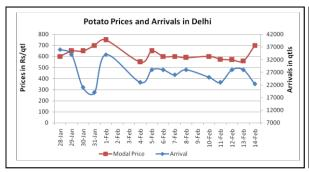
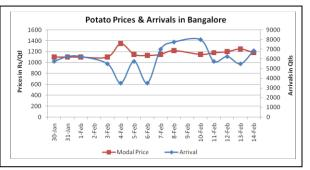
15 February 2014

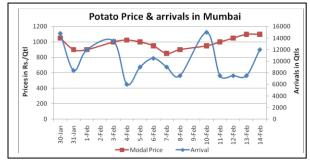
#### **Potato Fundamentals:**

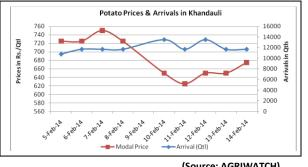
- Mostly arrivals were reported up in the domestic market on Friday.
- Late kharif crop arrivals started coming to the Pune market from local and Indore region.
- In West Bengal region late blight attack may impact potato production this year. According to West Bengal Agriculture Marketing Department had projected nearly a 10 per cent growth in production approximately 100 lakh tonnes current season as against the state producing 91 lt last year.
- Sources revealed that, few parts of Farrukhabad district have been affected by Blight disease. In U.P, total sown area for Rabi crop is similar to last year which is approximately 5.91 lakh hectares.
- In Karnataka, Rabi sowing is almost completed in 6865 hectares of the total targeted area of 10205 hectares as on 03.02.2014 as compared to the last year 5342 hectares. In Kolar and Chikkballapura districts which are major producing region.

### Potato Wholesale Prices & Arrivals trend in Consumption Centers









(Source: AGRIWATCH)

### Potato Prices & Arrivals in major Mandis as on 14.2.2014

Mandis	Burdwan(W.B)	Khandauli	Farrukhabad	Kanpur	Indore	Tarkeshwar(W.B)	Bangalore
Price (Rs./Qtl)	NA	650-700	550-600	500-700	Closed	600	1100-1260
Arrivals (Qtl)	NA	11700	20000	15000	Closed	NA	6850

### Potato Prices & Arrivals in major Mandis as on 13.2.2014

Mandis	Burdwan(W.B)	Khandauli	Farrukhabad	Kanpur	Indore	Tarkeshwar(W.B)	Bangalore
Price (Rs./Qtl)	NA	600-700	550-650	400-650	500-1000	600	1200-1300
Arrivals (Qtl)	NA	11700	30000	30000	7500	NA	5500

(Source: Agriwatch)





# Potato Futures Analysis: (As on 15<sup>th</sup> Feb 2014)

	Exchange	Expiry Date	Today's Close	Previous	Net Change	Today's Open	<b>Previous Day</b>	Change
			Price	<b>Close Price</b>		Interest	<b>Open Interest</b>	
POTATO	MCX	31-Mar-14	1129.60	1115.20	14.40	26475	29670	-3195
POTATO	MCX	30-Apr-14	1165.00	1157.30	7.70	16440	17175	-735
POTATO	MCX	30-May-14	1191.50	1193.10	-1.60	27855	24495	3360
POTATO	MCX	30-Jun-14	1246.10	1249.40	-3.30	3105	2805	300

(Source: MCX)

## **Daily Price Chart of MCX- Agra March Contract:**



(Source: Agriwatch)

Candlestick chart pattern reveals indecision situation in the market. RSI is moving up in neutral zone indicates prices may go up in the market. Volumes remain average. Prices may take support at Rs 1110/- quintal in short term. Expected Price range may vary in the range of Rs 1110 - 1140/ quintal.





## Potato Prices in major markets – Wholesale vs. Retail as on 14 February 2014

Centre	Min. Price	Max. Price	Modal Price	Retail Price
AHMEDABAD	600	850	725	1000
AMRITSAR	625	740	700	1000
BANGALORE	1000	1200	1100	1700
BHUBANESHWAR	620	660	640	950
CHENNAI	1300	1500	1400	2200
DELHI	540	980	760	1200
GANGATOK	1200	1600	1500	2200
GUWAHATI	600	700	650	1000
HYDERABAD	400	800	600	1200
JAMMU	700	800	750	1200
KOLKATA	680	700	690	850
LUCKNOW	625	685	655	1000
MUMBAI	800	1200	1050	1500
NASIK	950	1150	1010	1350
PATNA	700	800	750	1100
PUNE	1000	1200	1100	1600
RANCHI	500	700	680	1200
SHIMLA	1400	1500	1450	1800
SRINAGAR	1400	1600	1500	2000
SURAT	600	700	650	1500
TRIVANDRUM	1800	2200	2000	2800

(Source: State Civil Supplies Dept)

### Disclaimer

The information contained in this document has been compiled by Agriwatch from sources believed to be reliable, such as NHB, Agmarknet, etc. and directly from traders in mandis. However, users of this data are requested to use the information with due caution and crosscheck with other sources. This document is not, and should not be construed as an offer to sell or buy any commodities. This document may not be reproduced, distributed or published without the express consent of SFAC



