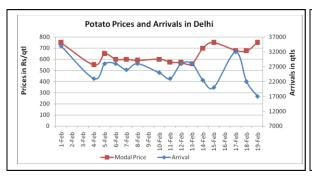
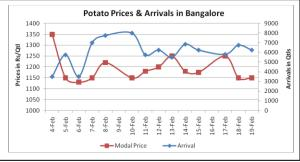
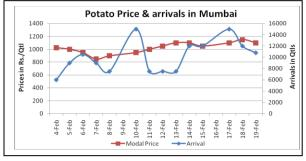
Potato Fundamentals:

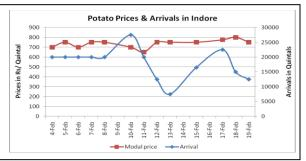
- Lower arrivals were reported in the domestic market on Wednesday, producers were not releasing their stocks at current price level.
- Currently retailer's traders are buying potato for stockists and maximum Potato volume is being store out as prices are rulling lower level. The trend would remain active till March.
- In West Bengal region late blight attack may impact potato production current year.
- According to West Bengal Agriculture Marketing Department had projected nearly a 10 per cent growth in production approximately 100 lakh tonnes current season as against the state producing 91 lt last year.

Potato Wholesale Prices & Arrivals trend in Consumption Centers









(Source: AGRIWATCH)

Potato Prices & Arrivals in major Mandis as on 19.2.2014

Mandis	Burdwan(W.B)	Khandauli	Farrukhabad	Kanpur	Indore	Tarkeshwar(W.B)	Bangalore
Price (Rs./Qtl)	NA	600-700	650-700	700-850	500-1000	600	1100-1200
Arrivals (Qtl)	NA	12600	30000	15000	12500	600	6250

Potato Prices & Arrivals in major Mandis as on 18.2.2014

Mandis	Burdwan(W.B)	Khandauli	Farrukhabad	Kanpur	Indore	Tarkeshwar(W.B)	Bangalore
Price (Rs./Qtl)	NA	650-700	600-700	700-800	500-1100	620	1100-1200
Arrivals (Qtl)	NA	12600	29000	12000	15000	NA	6750

(Source: Agriwatch)





Market Intelligence System

Daily Potato Report

20 February 2014

Potato Futures Analysis: (As on 20th Feb 2014)

	Exchange	Expiry Date	Today's Close	Previous	Net Change	Today's Open	Previous Day	Change
			Price	Close Price		Interest	Open Interest	
POTATO	MCX	31-Mar-14	1181.00	1177.00	4.00	20040	21510	-1470
POTATO	MCX	30-Apr-14	1195.00	1195.60	-0.60	12270	13710	-1440
POTATO	MCX	30-May-14	1236.20	1234.90	1.30	30600	31590	-990
POTATO	MCX	30-Jun-14	1314.00	1306.60	7.40	6585	6030	555

(Source: Mcx)

Daily Price Chart of MCX- Agra March Contract:



(Source: Agriwatch)

Candlestick chart pattern reveals bullish trend in the market. RSI is moving upward in overbought zone in the market indicates prices may correct in the market. Volumes remain average. Prices may take support at Rs. 1160/- quintal in short term. Expected Price range may vary in the range of Rs. 1160 - 1220/ quintal.





Potato Prices in major markets – Wholesale vs. Retail as on 19 February 2014

Centre	Min. Price	Max. Price	Modal Price	Retail Price
AHMEDABAD	700	900	800	1100
BANGALORE	1000	1100	1050	1600
BHOPAL	650	880	750	1000
BHUBANESHWAR	650	750	700	1000
CHANDIGARH	375	500	438	800
CHENNAI	1400	1600	1500	2200
DEHRADUN	600	700	650	1200
DELHI	640	960	800	1200
GANGATOK	900	1200	1100	1700
GUWAHATI	600	700	650	1000
HYDERABAD	800	1100	900	1500
JAIPUR	700	800	760	1200
LUCKNOW	600	700	650	1000
NASIK	1250	1350	1310	1550
PATNA	700	800	750	1200
PUNE	1000	1300	1200	1500
RANCHI	710	900	825	1200
SHIMLA	1400	1600	1500	1800
SURAT	600	700	650	1500
TRIVANDRUM	1750	2200	1850	2800

(Source: State Civil Supplies Dept)

Disclaimer

The information contained in this document has been compiled by Agriwatch from sources believed to be reliable, such as NHB, Agmarknet, etc. and directly from traders in mandis. However, users of this data are requested to use the information with due caution and crosscheck with other sources. This document is not, and should not be construed as an offer to sell or buy any commodities. This document may not be reproduced, distributed or published without the express consent of SFAC



