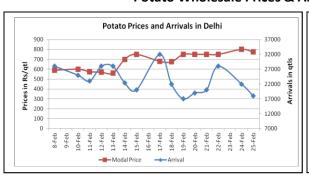
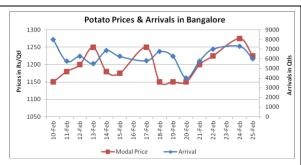
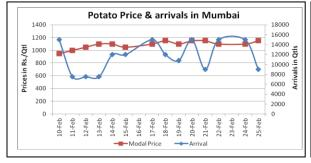
#### **Potato Fundamentals:**

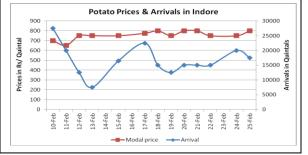
- In Delhi, potato is arriving in market from U.P, Punjab and Haryana. Maximum prices are being fetched by "LR" variety from Punjab which is trading at Rs 690-Rs 880/ quintal.
- In West Bengal region late blight attack has impacted potato production of current year by 10-15% of last year total production.
- In Gujarat, production is expected to be 20% more compared to last year total production of 24.99 lakh ton.
- In M.P, potato production is almost similar to last year whereas in few parts of Punjab and Bihar production is marginally less by 1% compared to previous year.

## **Potato Wholesale Prices & Arrivals trend in Consumption Centers**









(Source: AGRIWATCH)

# Potato Prices & Arrivals in major Mandis as on 25.2.2014

Mandis	Burdwan(W.B)	Khandauli	Farrukhabad	Kanpur	Indore	Tarkeshwar(W.B)	Bangalore
Price (Rs./Qtl)	620	700-800	650-750	800-1100	500-1100	630	1200-1250
Arrivals (QtI)	-	12600	40000	14000	17500	-	6000

## Potato Prices & Arrivals in major Mandis as on 24.2.2014

Mandis	Burdwan(W.B)	Khandauli	Farrukhabad	Kanpur	Indore	Tarkeshwar(W.B)	Bangalore
Price (Rs./Qtl)	600	700-750	650-750	900-1100	500-1000	620	1250-1300
Arrivals (Qtl)	-	10800	40000	17000	20000	-	7300

(Source: Agriwatch)

Potato Futures Analysis: (As on 25th Feb 2014)



Small Farmers' Agribusiness Consortium



# **Market Intelligence System**

# **Daily Potato Report**

26 February 2014

	Exchange	Expiry Date	Today's Close Price	Previous Close Price	Net Change	Today's Open Interest	Previous Day Open Interest	Change
POTATO	MCX	31-Mar-14	1180.00	1183.80	-3.80	17775	18120	-345
POTATO	MCX	30-Apr-14	1192.00	1199.90	-7.90	11460	13065	-1605
POTATO	MCX	30-May-14	1243.50	1257.60	-14.10	32625	32685	-60
POTATO	MCX	30-Jun-14	1319.00	1341.50	-22.50	12585	11895	690

(Source: MCX)

### **Daily Price Chart of MCX- Agra March Contract:**



Candlestick chart pattern reveals bullish trend in the market. RSI is moving upward in overbought zone in the market indicates prices may correct in the market. Volumes remain average. Prices may take support at Rs. 1150/- quintal in short term. Expected Price range may vary in the range of Rs. 1140 - 1180/ quintal.

Potato Prices in major markets – Wholesale vs. Retail as on 25 February 2014





26 February 2014

Centre	Min. Price	Max. Price	Modal Price	Retail Price
AHMEDABAD	700	950	825	1100
AMRITSAR	700	850	800	1500
BANGALORE	1000	1100	1050	1600
BHUBANESHWAR	750	850	800	1000
CHANDIGARH	375	475	425	800
CHENNAI	1300	1500	1400	2200
DELHI	640	900	770	1200
JAIPUR	700	800	755	1200
JAMMU	700	800	750	1200
LUCKNOW	625	675	650	1000
MUMBAI	900	1300	1100	1500
MUMBAI	1100	1350	1225	1500
PATNA	750	800	775	1200
RANCHI	750	875	800	1200
SHIMLA	1000	1100	1050	1500
SRINAGAR	1300	1500	1400	2000
SURAT	500	600	550	1200

(Source: State Civil Supplies Dept)

#### Disclaimer

The information contained in this document has been compiled by Agriwatch from sources believed to be reliable, such as NHB, Agmarknet, etc. and directly from traders in mandis. However, users of this data are requested to use the information with due caution and crosscheck with other sources. This document is not, and should not be construed as an offer to sell or buy any commodities. This document may not be reproduced, distributed or published without the express consent of SFAC



