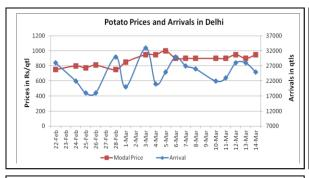
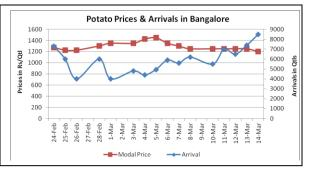
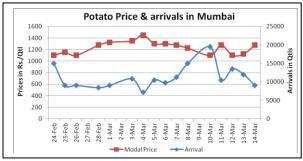
#### Potato Fundamentals:

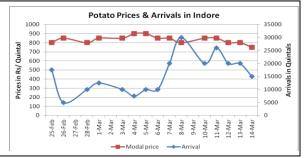
- Mostly lower arrivals reported in the domestic market on Friday.
- In West Bengal last year cold storages were filled by 6 million ton and this year it is expected that cold storages will get filled by 5.5 million ton.
- In South West Bengal, cold stores have opened and loaded approximately with 57% and North Bengal cold storages have opened few days back only.
- In Bangalore, potato crop is arriving in market from local region, M.P and West Bengal which are contributing approximately 70%, 20% and 10% respectively.
- In M.P, potato production is almost similar to last year but storage capacity has increased whereas in few parts of Punjab and Bihar production is marginally less as compared to previous year.

## **Potato Wholesale Prices & Arrivals trend in Consumption Centers**









(Source: AGRIWATCH)

#### Potato Prices & Arrivals in major Mandis as on 14.3.2014

Mandis	Burdwan(W.B)	Khandauli	Farrukhabad	Kanpur	Indore	Tarkeshwar(W.B)	Bangalore
Price (Rs./Qtl)	880	900-1000	900-1000	900-1100	400-1100	920	1100-1300
Arrivals (Qtl)	-	45000	20000	15000	15000	-	8500

# Potato Prices & Arrivals in major Mandis as on 13.3.2014

Mandis	Burdwan(W.B)	Khandauli	Farrukhabad	Kanpur	Indore	Tarkeshwar(W.B)	Bangalore
Price (Rs./Qtl)	865	900-1000	900-1000	800-1100	500-1100	880	1200-1300
Arrivals (Qtl)	-	54000	30000	10000	20000	-	7400

(Source: Agriwatch)





## Potato Futures Analysis: (As on 14 March 2014)

	Exchange	Expiry Date	Today's Close Price	Previous Close Price	Net Change		Previous Day Open Interest	Change
POTATO	MCX	31-Mar-14	1178.00	1182.10	-4.10	11985	12720	-735
POTATO	MCX	30-Apr-14	1197.00	1201.60	-4.60	11175	11625	-450
POTATO	MCX	30-May-14	1252.50	1263.40	-10.90	34935	34485	450
POTATO	MCX	30-Jun-14	1307.00	1324.10	-17.10	17805	17205	600

(Source: MCX)

## **Daily Price Chart of MCX- Agra March Contract:**



Candlestick chart pattern reveals range bound movement in the market. RSI is moving downward in neutral zone in the market indicates prices may go down in the market. Volumes remain average. Prices may take support at Rs. 1150/- quintal in short term. Expected Price range may vary in the range of Rs. 1150 - 1190/ quintal.





15 March 2014

# Potato Prices in major markets - Wholesale vs. Retail as on 14 March 2014

Contro	Min.Price	Max.Price	Model Price	Arrival	Retail Price
Centre	(Rs/QtI)	(Rs/QtI)	(Rs/QtI)	(MT.)	(Rs/QtI)
AHMEDABAD	750	1100	925	730	1400
AMRITSAR	750	850	800	170	1500
BANGALORE	1200	1300	1250	1341	1800
CHANDIGARH	625	750	688	90	1400
CHENNAI	1400	1600	1500	250	2200
DELHI	800	1100	950	1436	1300
GANGATOK	1000	1400	1200	7	1500
GUWAHATI	800	880	840	260	1200
JAIPUR	875	925	905	110	1450
JAMMU	1100	1200	1150	72	1500
KOLKATA	940	960	950	315	1200
LUCKNOW	800	1050	900	190	1400
MUMBAI	1100	1350	1225	992	1500
MUMBAI	1200	1400	1300	0	2000
NASIK	1300	1400	1360	290	1600
PATNA	900	1050	975	80	1500
PUNE	1000	1300	1200	716	1600
RANCHI	800	880	850	260	1200
SRINAGAR	1600	1800	1700	20	2200
SURAT	1000	1200	1150	200	1800

(Source: State Civil Supplies Dept)

# Disclaimer

The information contained in this document has been compiled by Agriwatch from sources believed to be reliable, such as NHB, Agmarknet, etc. and directly from traders in mandis. However, users of this data are requested to use the information with due caution and crosscheck with other sources. This document is not, and should not be construed as an offer to sell or buy any commodities. This document may not be reproduced, distributed or published without the express consent of SFAC



