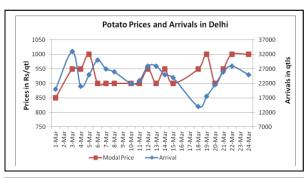
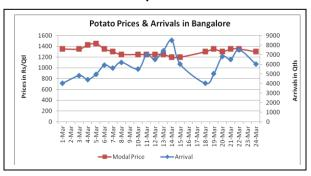
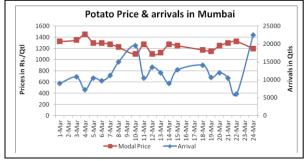
Potato Fundamentals:

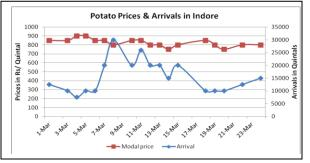
- Potato arrivals were reported firm in major market on Monday.
- In U.P, cold storages are already filled by 30-35% of total cold storages capacity which is approximately 90 lakh ton
- In Haryana, potato crop area is expected to be 10% higher than last year which was approximately 81270 hectares. According to trade sources, production is expected to be 10% more and cold storages are expected to get filled by 90%.
- In West Bengal last year cold storages were filled by 6 million ton and this year it is expected that cold storages will get filled by 5.5 million ton.
- In M.P, potato production is almost similar to last year but storage capacity has increased whereas in few parts of Punjab and Bihar production is marginally less as compared to previous year.

Potato Wholesale Prices & Arrivals trend in Consumption Centers









(Source: AGRIWATCH)

Potato Prices & Arrivals in major Mandis as on 24.3.2014s

Mandis	Burdwan (W.B)	Khandauli	Farrukhabad	Kanpur	Indore	Tarkeshwar(W.B)	Bangalore
Price (Rs./Qtl)	900	1000-1150	950-1100	800-1100	500-1100	960	1200-1400
Arrivals (Qtl)	-	54000	25000	22000	15000	-	6000

Potato Prices & Arrivals in major Mandis as on 22.3.2014

Mandis	Burdwan (W.B)	Khandauli	Farrukhabad	Kanpur	Indore	Tarkeshwar(W.B)	Bangalore
Price (Rs./Qtl)	Closed	1000-1150	1000-1100	800-1100	500-1100	Closed	1300-1400
Arrivals (Qtl)	Closed	45000	14000	8400	12500	Closed	7500

(Source: Agriwatch)





Potato Futures Analysis: (As on 25 March 2014)

	Exchange	Expiry Date	Today's Close Price	Previous Close Price	Net Change		Previous Day Open Interest	Change
POTATO	MCX	31-Mar-14	1218.00	1206.80	11.20	6390	6975	-585
POTATO	MCX	30-Apr-14	1246.10	1234.10	12.00	12390	11970	420
POTATO	MCX	30-May-14	1307.00	1293.60	13.40	31575	32595	-1020
POTATO	MCX	30-Jun-14	1358.70	1348.50	10.20	19650	19170	480

(Source: MCX)

Daily Price Chart of MCX- Agra April Contract:



Candlestick chart pattern reveals bullish trend in the market, profit booking may occur in short term. RSI is moving up in neutral zone in the market indicates prices may go up in the market. Volumes remain average. Prices may take support at Rs. 1200/- quintal in short term. Expected Price range may vary in the range of Rs. 1200 - 1260/ quintal.





Potato Prices in major markets - Wholesale vs. Retail as on 24 March 2014

Centre	Min. Price	Max .Price	Modal Price	Retail Price
AHMEDABAD	600	1000	800	1200
AMRITSAR	800	950	900	1500
BANGALORE	1200	1300	1250	1800
BARAUT	800	900	850	1200
CHANDIGARH	600	800	700	1500
CHENNAI	1400	1600	1500	2200
GANGATOK	1000	1400	1200	1500
GUWAHATI	1100	1200	1150	1500
JAMMU	1100	1200	1150	1500
LUCKNOW	850	1050	950	1450
MUMBAI	1000	1350	1175	1500
MUMBAI	1200	1400	1300	2000
NASIK	1000	1200	1160	1500
PATNA	1000	1100	1050	1800
PUNE	1200	1400	1300	1700
RANCHI	1110	1260	1175	1500
SHIMLA	1500	1700	1600	2000
SRINAGAR	1100	1300	1200	2000
SURAT	800	900	850	1400

(Source: State Civil Supplies Dept)

Disclaimer

The information contained in this document has been compiled by Agriwatch from sources believed to be reliable, such as NHB, Agmarknet, etc. and directly from traders in mandis. However, users of this data are requested to use the information with due caution and crosscheck with other sources. This document is not, and should not be construed as an offer to sell or buy any commodities. This document may not be reproduced, distributed or published without the express consent of SFAC



