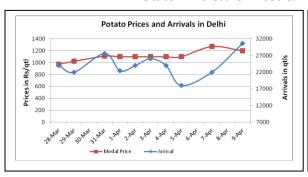
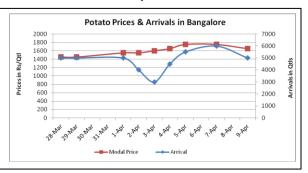
11 April 2014

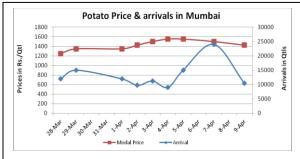
#### **Potato Fundamentals:**

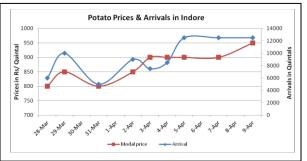
- In West Bengal, cold storages are filled by approximately 84-86% of their total capacity which is approximately 90 lakh ton.
- Across the country, potato prices are firm due to less filled cold storages compared to previous year and market is expected to be firm ahead.
- As per trade sources, Potato prices may steady during the month period, in May month prices may go up.
- In Kanpur domestic market demand coming from Bihar region. Market participants were expecting 15 20% production may decrease in current year.
- In Agra region, potato farmers were doing stocks, till now around 65-70% stored.

#### **Potato Wholesale Prices & Arrivals trend in Consumption Centers**









(Source: AGRIWATCH)

#### Potato Prices & Arrivals in major Mandis as on 9.4.2014

V	/landis	Burdwan (W.B)	Khandauli	Farrukhabad	Kanpur	Indore	Tarkeshwar(W.B)	Bangalore
Price	(Rs./Qtl)	1000	1000-1100	900-1000	800-1200	500-1400	1070	1600-1700
Arriv	vals (Qtl)	-	54000	10000	11200	12500	-	5000

#### Potato Prices & Arrivals in major Mandis as on 7.4.2014

Mandis	Burdwan (W.B)	Khandauli	Farrukhabad	Kanpur	Indore	Tarkeshwar(W.B)	Bangalore
Price (Rs./Qtl)	1000	1000-1100	900-1000	800-1100	500-1300	1070	1700-1800
Arrivals (Qtl)	-	54000	10000	17000	12500	-	6000

(Source: Agriwatch)





## **Market Intelligence System**

## **Daily Potato Report**

11 April 2014

#### Potato Futures Analysis: (As on 9 April 2014)

	Exchange	Expiry Date	Today's Close Price	Previous Close Price	Net Change	Today's Open Interest	Previous Day Open Interest	Change
POTATO	MCX	30-Apr-14	1308.90	1276.00	32.90	6510	7560	-1050
POTATO	MCX	30-May-14	1414.00	1359.00	55.00	27750	30750	-3000
POTATO	MCX	30-Jun-14	1454.70	1389.90	64.80	22785	21330	1455
POTATO	MCX	30-Jul-14	1490.80	1439.50	51.30	7830	7665	165

(Source: MCX)

#### **Daily Price Chart of MCX- Agra April Contract:**



Candlestick chart pattern reveals bullish trend in the market. RSI is moving up in overbought zone in the market indicates prices may correct in the market. Volumes remain average. Prices may take support at Rs. 1250/quintal in short term. Expected Price range may vary in the range of Rs. 1270 - 1320/quintal.





# **Market Intelligence System**

## **Daily Potato Report**

11 April 2014

### Potato Prices in major markets - Wholesale vs. Retail as on 9 April 2014

Centre	Min. Price (Rs/QtI)	Max. Price (Rs/Qtl)	Modal Price (Rs/Qtl)	Retail Price (Rs/Qtl)
AHMEDABAD	850	1250	1050	1500
AMRITSAR	850	1050	1000	1800
BANGALORE	1600	1800	1700	2400
BHOPAL	1200	1400	1300	1500
BHUBANESHWAR	960	1000	980	1150
CHANDIGARH	750	875	813	1500
CHENNAI	1700	1900	1800	2800
GANGATOK	1000	1400	1200	1500
GUWAHATI	1000	1080	1040	1200
HYDERABAD	700	1400	1200	2000
JAMMU	1300	1400	1350	1800
LUCKNOW	1000	1200	1100	1550
MUMBAI	1200	1600	1400	1800
MUMBAI	1300	1700	1500	2000
NASIK	1500	1700	1610	1900
PATNA	1200	1400	1300	2200
RAIPUR	900	1000	960	1500
RANCHI	1010	1200	1080	1400
SHIMLA	1500	1600	1550	2000
SRINAGAR	1300	1500	1400	1800

(Source: State Civil Supplies Dept)

#### Disclaimer

The information contained in this document has been compiled by Agriwatch from sources believed to be reliable, such as NHB, Agmarknet, etc. and directly from traders in mandis. However, users of this data are requested to use the information with due caution and crosscheck with other sources. This document is not, and should not be construed as an offer to sell or buy any commodities. This document may not be reproduced, distributed or published without the express consent of SFAC



