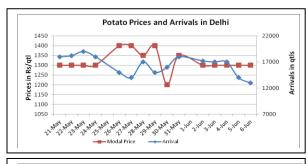
Market Intelligence System

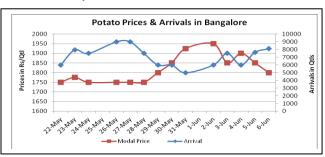
Daily Potato Report 7 June 2014

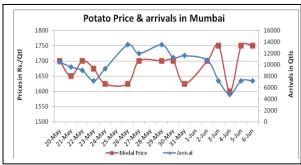
Potato Fundamentals:

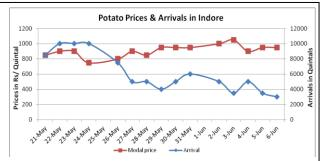
- Potato prices were reported down in major domestic market on Friday.
- According to trade sources, approximately 30-35 trucks are being exported to Pakistan on a daily basis in which 'LR' variety is mainly exported.
- In West Bengal, so far approximately 10%-12% of cold storage potatoes have been released from total storage capacity of approximately 52 lakh tons.
- In Khandauli (Agra), modal prices are hovering in the range of Rs 1375/ quintal which is higher than last year price of Rs 950/ quintal during same time.
- In U.P, cold storages are expected to be filled by approximately 80-85% of total capacity which is approximately 110 lakh ton.

Potato Wholesale Prices & Arrivals trend in Consumption Centers









(Source: AGRIWATCH)

Potato Prices & Arrivals in major Mandis as on 6.6.2014

Mandis	Khandauli	Farrukhabad	Kanpur	Indore	Bangalore	Tarkeshwar(W.B)	Burdwan (W.B)
Price (Rs./Qtl)	1300-1450	1250-1300	1100-1400	500-1400	1700-1900	1350	1240
Arrivals (Qtl)	58500	-	24000	3000	8100	-	-

Potato Prices & Arrivals in major Mandis as on 5.6.2014

Mandis	Khandauli	Farrukhabad	Kanpur	Indore	Bangalore	Tarkeshwar(W.B)	Burdwan (W.B
Price (Rs./Qtl)	1300-1450	1250-1300	1100-1400	500-1400	1800-1900	1350	1240
Arrivals (Qtl)	54000	-	25000	3500	7650	-	-

(Source: Agriwatch)





Potato Futures Analysis: (As on 7 June 2014)

	Exchange	Expiry Date	Today's Close Price	Previous Close Price	Net Change		Previous Day Open Interest	Change
			0.000 1 1.00					
POTATO	MCX	30-Jun-14	1326.70	1324.00	2.70	20595	20595	Unch
POTATO	MCX	30-Jul-14	1367.20	1365.00	2.20	23625	23625	Unch
POTATO	MCX	28-Aug-14	1409.40	1408.00	1.40	3285	3285	Unch
POTATO	MCX	30-Sep-14	1445.90	1433.00	12.90	1575	1575	Unch

(Source: MCX)

Daily Price Chart of MCX- Agra July Contract:



Candlestick chart pattern reveals range bound movement in the market. RSI is moving down in neutral zone in the market indicates prices may down in the market. Volumes are not supporting the prices. Prices may take support at Rs. 1350/quintal in short term. Expected Price range may vary in the range of Rs. 1350 - 1380/quintal. Relative Strength Indicator (RSI) is moving downward which suggest that prices may move downward in coming days.





Potato Prices in major markets - Wholesale vs. Retail as on 6 June 2014

Centre	Min. Price	Max. Price	Modal Price	Retail Price
AHMEDABAD	1050	1600	1325	1800
AMRITSAR	1125	1280	1220	2000
BANGALORE	1800	1900	1850	2500
BHUBANESHWAR	1200	1250	1225	1500
CHANDIGARH	1000	1250	1125	2000
CHENNAI	1900	2100	2000	2800
DELHI	1300	1460	1380	1800
GANGATOK	1600	2000	1800	2300
GUWAHATI	1200	1300	1250	1600
JAIPUR	950	1050	1005	1700
JAMMU	1600	1800	1700	2200
KOLKATA	1340	1360	1350	1750
LUCKNOW	1200	1500	1350	1900
NASIK	1400	1800	1610	2000
PATNA	1400	1650	1525	2000
RANCHI	1200	1350	1250	1600
TRIVANDRUM	2300	3000	2700	3700

Disclaimer

The information contained in this document has been compiled by Agriwatch from sources believed to be reliable, such as NHB, Agmarknet, etc. and directly from traders in mandis. However, users of this data are requested to use the information with due caution and crosscheck with other sources. This document is not, and should not be construed as an offer to sell or buy any commodities. This document may not be reproduced, distributed or published without the express consent of SFAC



