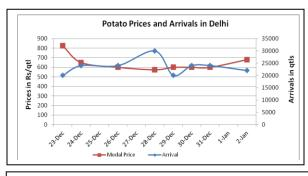
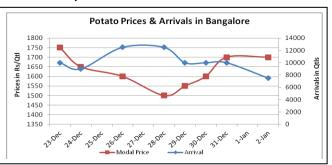
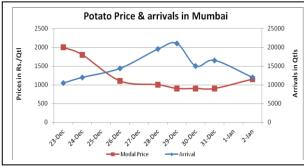
Potato Fundamentals:

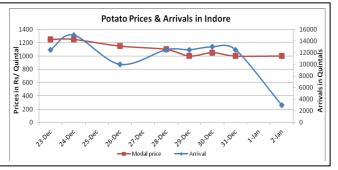
- Mostly weak sentiment witnessed in Potato major domestic market on Friday.
- Due to higher rain fall in Indore region lower supply reported.
- All India potato arrival in 3rd week of December is approximately 4% higher compared to previous year during same time. Fresh crop is picking up pace from producing regions.
- According to state horticulture department of West Bengal, potato area is approximately 342680 hectares compared to last year area of 320530 hectares.
- In M.P, potato area is almost similar to previous year. In M.P approximately 80% of the grown crop is processing varieties.
- In Karnataka, targeted area for rabi season is 9855 hectares. As on 22-12-2014 approximately 5899 hectares of area is sown compared to last year 4389 hectares during same time.

Potato Wholesale Prices & Arrivals trend in Consumption Centers









(Source: AGRIWATCH)

Note: The above graph is made on data collected by Agriwatch through private sources because Agmarknet data are not consistent and lots of gaps in reporting.

Potato Prices & Arrivals in major Mandis as on 2.Jan.2015

Mandis	Khandauli	Farrukhabad	Kanpur	Indore	Bangalore	Tarkeshwar(W.B)	Burdwan (W.B)
Price (Rs./Qtl)	700-800	650-700	700-1000	500-1500	1600-1800	NR	NR
Arrivals (Qtl)	3240	30000	7500	3000	7500	NR	NR

Potato Prices & Arrivals in major Mandis as on 31.Dec.2014

Mandis	Khandauli	Farrukhabad	Kanpur	Indore	Bangalore	Tarkeshwar(W.B)	Burdwan (W.B
Price (Rs./Qtl)	700-800	511-600	500-800	500-1500	1600-1800	NR	NR
Arrivals (Qtl)	3600	30000	18750	12500	10000	NR	NR

(Source: Agriwatch)





Potato Prices in major markets - Wholesale vs. Retail as on 2 Jan 2015

POTATO-Wholesale and Retail Prices						
Control	Wholesale Prices (Rs./Qtl)	Retail Prices (Rs./Qtl) 2-Jan-15				
Centre	2-Jan-15					
DELHI	838	1600				
LUCKNOW	700	1000				
AHMEDABAD	1800	2000				
BHOPAL	1500	1600				
MUMBAI	1400	3000				
JAIPUR	500	1400				
BHUBANESHWAR	1500	1800				
KOLKATA	1100	1500				
HYDERABAD	2400	2600				
BENGALURU	NR	NR				
TRIVANDRUM	NR	NR				
CHENNAI	1500	2200				

(Source: Consumer Affairs)

Disclaimer

The information contained in this document has been compiled by Agriwatch from sources believed to be reliable, such as NHB, Agmarknet, etc. and directly from traders in mandis. However, users of this data are requested to use the information with due caution and crosscheck with other sources. This document is not, and should not be construed as an offer to sell or buy any commodities. This document may not be reproduced, distributed or published without the express consent of SFAC



