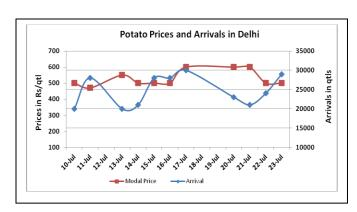
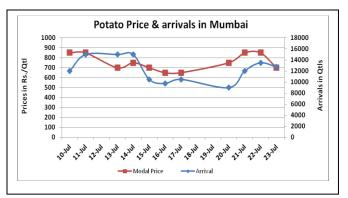
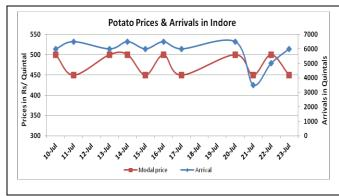
Potato Fundamentals:

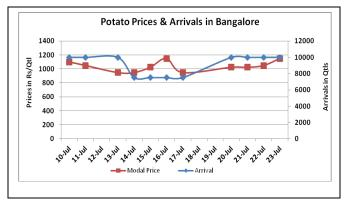
- According to trade sources in producing regions like West Bengal and U.P, traders are expecting lower demand fall in prices once crop from Hassan starts arriving in market.
- In benchmark market Agra (khandauli), prices are expected to remain range bound between Rs 600-Rs 700/ quintal for coming weeks. Overall prices are expected to remain on lower side only.
- In U.P, so far 27% potato has been released from the cold storages compared to last year release of 32%. Last year cold storage capacity utilization was 70% and this year it is 95%.
- In West Bengal, so far approximately 27 % potatoes have been released compared to last year release of 36% during same time. Traders are expecting lower demand in coming months

Potato Wholesale Prices & Arrivals trend in Consumption Centers









(Source: AGRIWATCH)

Note: The above graph is made on data collected by Agriwatch through private sources because Agmarknet data are not consistent and lots of gaps in reporting.

Potato Prices & Arrivals in major Mandis as on 23.July.2015

| Mandis | Khandauli | Farrukhabad | Kanpur | Indore | Bangalore | Tarkeshwar(W.B) | Burdwan (W.B) |
|-----------------|-----------|-------------|---------|---------|-----------|-----------------|---------------|
| Price (Rs./Qtl) | 600 | 400-500 | 250-550 | 300-600 | 1100-1200 | 580 | 550 |
| Arrivals (Qtl) | - | - | 11000 | 6000 | 4000 | - | - |

Potato Prices & Arrivals in major Mandis as on 22. July. 2015

| Mandis | Khandauli | Farrukhabad | Kanpur | Indore | Bangalore | Tarkeshwar(W.B) | Burdwan (W.B |
|-----------------|-----------|-------------|---------|---------|-----------|-----------------|--------------|
| Price (Rs./Qtl) | 600 | 500-600 | 300-550 | 300-700 | 1000-1100 | 580 | 550 |
| Arrivals (Qtl) | - | - | 21000 | 5000 | 5000 | - | - |

(Source: Agriwatch)





Potato Prices in major markets - Wholesale vs. Retail as on 23 July 2015

| POTATO-Wholesale and Retail Prices | | | | | | |
|------------------------------------|----------------------------|-------------------------|--|--|--|--|
| Centre | Wholesale Prices (Rs./Qtl) | Retail Prices (Rs./Qtl) | | | | |
| Centre | 23-July-15 | 23-July-15 | | | | |
| DELHI | 1150 | 1900 | | | | |
| LUCKNOW | 900 | 1400 | | | | |
| AHMEDABAD | 1500 | 1700 | | | | |
| BHOPAL | 800 | 1200 | | | | |
| MUMBAI | 850 | 1900 | | | | |
| JAIPUR | 300 | 900 | | | | |
| BHUBANESHWAR | 680 | 1000 | | | | |
| KOLKATA | 650 | 1000 | | | | |
| HYDERABAD | 2000 | 2200 | | | | |
| BENGALURU | 1600 | 1800 | | | | |
| TRIVANDRUM | 2300 | 2500 | | | | |
| CHENNAI | 1000 | 1600 | | | | |

(Source: Consumer Affairs)

Disclaimer

The information contained in this document has been compiled by Agriwatch from sources believed to be reliable, such as NHB, Agmarknet, etc. and directly from traders in mandis. However, users of this data are requested to use the information with due caution and crosscheck with other sources. This document is not, and should not be construed as an offer to sell or buy any commodities. This document may not be reproduced, distributed or published without the express consent of SFAC



