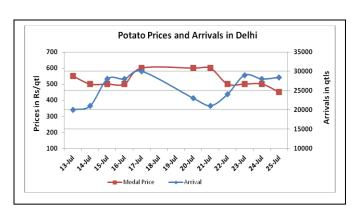
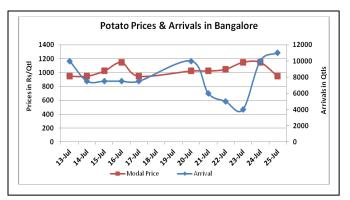
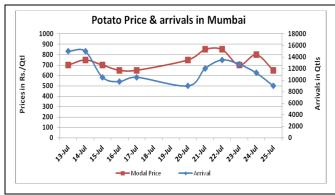
#### **Potato Fundamentals:**

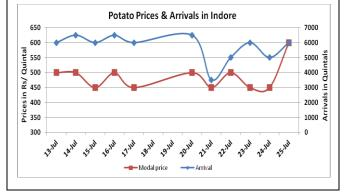
- According to trade sources in producing regions like West Bengal and U.P, traders are expecting lower demand and fall in prices once crop from Hassan starts arriving in market.
- In benchmark market Agra (khandauli), prices are expected to remain range bound between Rs 600-Rs 700/ quintal for coming weeks. Overall prices are expected to remain on lower side only.
- In U.P, so far 27% potato has been released from the cold storages compared to last year release of 32%. Last year cold storage capacity utilization was 70% and this year it is 95%.
- In West Bengal, so far approximately 27 % potatoes have been released compared to last year release of 36% during same time. Traders are expecting lower demand in coming months

## Potato Wholesale Prices & Arrivals trend in Consumption Centers









(Source: AGRIWATCH)

Note: The above graph is made on data collected by Agriwatch through private sources because Agmarknet data are not consistent and lots of gaps in reporting.

## Potato Prices & Arrivals in major Mandis as on 25.July.2015

Mandis	Khandauli	Farrukhabad	Kanpur	Indore	Bangalore	Tarkeshwar(W.B)	Burdwan (W.B)
Price (Rs./Qtl)	400-600	400-600	300-550	300-900	900-1000	Closed	Closed
Arrivals (Qtl)	-	-	15000	6000	11000	Closed	Closed

# Potato Prices & Arrivals in major Mandis as on 24. July. 2015

Mandis	Khandauli	Farrukhabad	Kanpur	Indore	Bangalore	Tarkeshwar(W.B)	Burdwan (W.B
Price (Rs./Qtl)	400-600	400-450	250-550	300-600	1100-1200	580	550
Arrivals (Qtl)	-	-	13000	5000	10000	-	-

(Source: Agriwatch)





Potato Prices in major markets - Wholesale vs. Retail as on 24 July 2015

POTATO-Wholesale and Retail Prices						
Centre	Wholesale Prices (Rs./Qtl)	Retail Prices (Rs./Qtl)				
Centre	24-July-15	24-July-15				
DELHI	1050	1900				
LUCKNOW	NR	NR				
AHMEDABAD	1500	1700				
BHOPAL	800	1000				
MUMBAI	850	1900				
JAIPUR	300	900				
BHUBANESHWAR	680	1000				
KOLKATA	650	1000				
HYDERABAD	2000	2200				
BENGALURU	1600	1800				
TRIVANDRUM	2300	2500				
CHENNAI	1000	1600				

(Source: Consumer Affairs)

#### Disclaimer

The information contained in this document has been compiled by Agriwatch from sources believed to be reliable, such as NHB, Agmarknet, etc. and directly from traders in mandis. However, users of this data are requested to use the information with due caution and crosscheck with other sources. This document is not, and should not be construed as an offer to sell or buy any commodities. This document may not be reproduced, distributed or published without the express consent of SFAC



