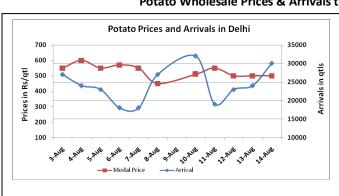
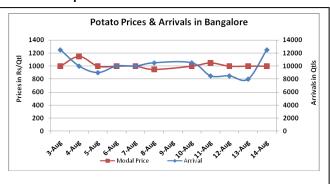
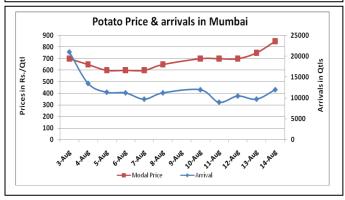
Potato Fundamentals:

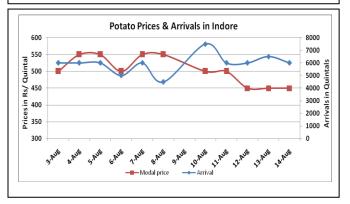
- In Bihar, approximately 28% potatoes have been released so far compared to last year release of 35% by July end.
- During the week period in West Bengal, prices increased and trading at Rs 620/ quintal compared to previous week of Rs 560/ quintal due to continuous rainfall which has affected the supply.
- In Karnataka, total sown area for kharif season is approximately 22779 hectares compared to last year's area of 22649 hectares as on 03-8-2015.
- In Hassan, 15460 hectares of area is sown compared to last year area of 18004 hectares during same time. Fresh crop has started arriving in market.

Potato Wholesale Prices & Arrivals trend in Consumption Centers









(Source: AGRIWATCH)

Note: The above graph is made on data collected by Agriwatch through private sources because Agmarknet data are not consistent and lots of gaps in reporting.

Potato Prices & Arrivals in major Mandis as on 14.Aug.2015

Mandis	Khandauli	Farrukhabad	Kanpur	Indore	Bangalore	Tarkeshwar(W.B)	Burdwan (W.B)
Price (Rs./Qtl)	400-640	450-550	300-600	300-600	900-1100	620	580
Arrivals (Qtl)	-	-	10500	6000	12500	-	-

Potato Prices & Arrivals in major Mandis as on 13.Aug.2015

Mandis	Khandauli	Farrukhabad	Kanpur	Indore	Bangalore	Tarkeshwar(W.B)	Burdwan (W.B
Price (Rs./Qtl)	400-640	450-550	300-600	300-600	900-1100	620	580
Arrivals (Qtl)	-	-	9000	6500	8000	-	-

(Source: Agriwatch)





Potato Prices in major markets – Wholesale vs. Retail as on 14 Aug 2015

POTATO-Wholesale and Retail Prices						
Centre	Wholesale Prices (Rs./Qtl)	Retail Prices (Rs./Qtl)				
Centre	14-Aug-15	14-Aug-15				
DELHI	1125	1900				
LUCKNOW	1000	1500				
AHMEDABAD	1100	1300				
BHOPAL	500	800				
MUMBAI	950	1900				
JAIPUR	290	800				
BHUBANESHWAR	700	1000				
KOLKATA	650	1000				
HYDERABAD	2000	2200				
BENGALURU	1600	1800				
TRIVANDRUM	NR	NR				
CHENNAI	1500	2200				

(Source: Consumer Affairs)

Disclaimer

The information contained in this document has been compiled by Agriwatch from sources believed to be reliable, such as NHB, Agmarknet, etc. and directly from traders in mandis. However, users of this data are requested to use the information with due caution and crosscheck with other sources. This document is not, and should not be construed as an offer to sell or buy any commodities. This document may not be reproduced, distributed or published without the express consent of SFAC



