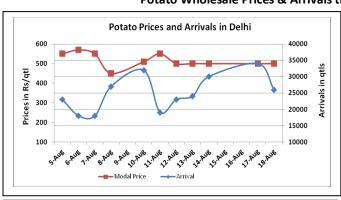
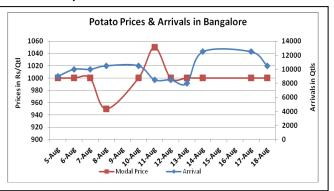
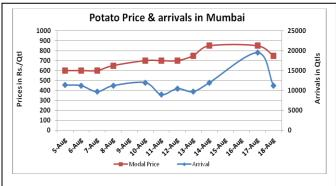
Potato Fundamentals:

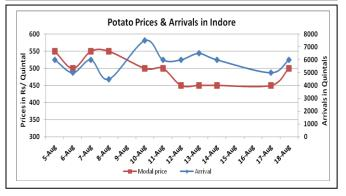
- In West Bengal, prices increased and trading at Rs 620/ quintal compared to previous year price of Rs 1600- Rs 1700/ quintal during same time.
- In Bihar, approximately 33% potatoes have been released so far compared to last year release of 38% by mid August.
- In Karnataka, total sown area for kharif season is approximately 22778 hectares compared to last year's area of 22689 hectares as on 17-8-2015.
- In Hassan, 15460 hectares of area is sown compared to last year area of 18004 hectares during same time. Fresh crop has started arriving in market.

Potato Wholesale Prices & Arrivals trend in Consumption Centers









(Source: AGRIWATCH)

Note: The above graph is made on data collected by Agriwatch through private sources because Agmarknet data are not consistent and lots of gaps in reporting.

Potato Prices & Arrivals in major Mandis as on 18.Aug.2015

Mandis	Khandauli	Farrukhabad	Kanpur	Indore	Bangalore	Tarkeshwar(W.B)	Burdwan (W.B)
Price (Rs./Qtl)	400-620	400-475	300-600	300-700	900-1100	610	580
Arrivals (Qtl)	-	4000	12000	6000	10500	-	-

Potato Prices & Arrivals in major Mandis as on 17.Aug.2015

Mandis	Khandauli	Farrukhabad	Kanpur	Indore	Bangalore	Tarkeshwar(W.B)	Burdwan (W.B
Price (Rs./Qtl)	400-640	400-500	300-600	200-700	900-1100	620	580
Arrivals (Qtl)	-	5000	14250	5000	12500	-	-

(Source: Agriwatch)





Potato Prices in major markets - Wholesale vs. Retail as on 18 Aug 2015

POTATO-Wholesale and Retail Prices						
Centre	Wholesale Prices (Rs./Qtl)	Retail Prices (Rs./Qtl)				
Centre	18-Aug-15	18-Aug-15				
DELHI	1125	1900				
LUCKNOW	1000	1500				
AHMEDABAD	NR	NR				
BHOPAL	800	1000				
MUMBAI	NR	NR				
JAIPUR	300	900				
BHUBANESHWAR	700	1000				
KOLKATA	650	1000				
HYDERABAD	2000	2200				
BENGALURU	NR	NR				
TRIVANDRUM	2300	2500				
CHENNAI	1000	1600				

(Source: Consumer Affairs)

Disclaimer

The information contained in this document has been compiled by Agriwatch from sources believed to be reliable, such as NHB, Agmarknet, etc. and directly from traders in mandis. However, users of this data are requested to use the information with due caution and crosscheck with other sources. This document is not, and should not be construed as an offer to sell or buy any commodities. This document may not be reproduced, distributed or published without the express consent of SFAC



