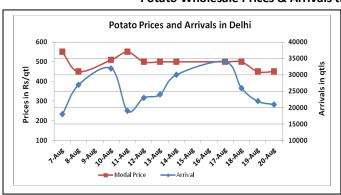
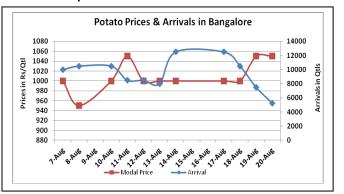
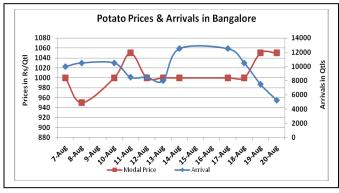
Potato Fundamentals:

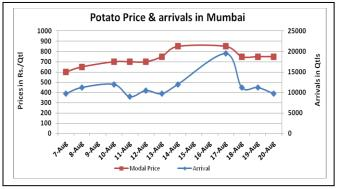
- In Agra (Khandauli), modal prices are trading at Rs 500/ quintal compared to last year's price of Rs 2200/ quintal during same time.
- In West Bengal, prices are trading at Rs 620/ quintal compared to previous year price of Rs 1600- Rs 1700/ quintal during same time.
- In Hassan, 15460 hectares of area is sown compared to last year area of 18004 hectares during same time. Fresh crop has started arriving in market and expected to continue for coming weeks.
- In Bangalore, approximately 40% fresh potato from Hassan is arriving in market and rests of the potato are coming from cold storages of U.P.
- In West Bengal, so far approximately 36 % potatoes have been released compared to last year release of 40% by this time.

Potato Wholesale Prices & Arrivals trend in Consumption Centers









(Source: AGRIWATCH)

Note: The above graph is made on data collected by Agriwatch through private sources because Agmarknet data are not consistent and lots of gaps in reporting.

Potato Prices & Arrivals in major Mandis as on 20.Aug.2015

Mandis	Khandauli	Farrukhabad	Kanpur	Indore	Bangalore	Tarkeshwar(W.B)	Burdwan (W.B)
Price (Rs./Qtl)	400-620	400-500	300-600	300-600	900-1200	610	580
Arrivals (Qtl)	-	-	12000	6000	5250	-	-

Potato Prices & Arrivals in major Mandis as on 19.Aug.2015

Mandis	Khandauli	Farrukhabad	Kanpur	Indore	Bangalore	Tarkeshwar(W.B)	Burdwan (W.B
Price (Rs./Qtl)	400-620	400-450	300-600	300-600	900-1200	610	580
Arrivals (Qtl)	-	-	11250	7500	7500	-	-

(Source: Agriwatch)





Potato Prices in major markets – Wholesale vs. Retail as on 20 Aug 2015

POTATO-Wholesale and Retail Prices						
Centre	Wholesale Prices (Rs./Qtl)	Retail Prices (Rs./Qtl)				
Centre	20-Aug-15	20-Aug-15				
DELHI	1125	1900				
LUCKNOW	1000	1500				
AHMEDABAD	1100	1400				
BHOPAL	800	900				
MUMBAI	1050	2400				
JAIPUR	305	1500				
BHUBANESHWAR	700	1000				
KOLKATA	650	1000				
HYDERABAD	2000	2200				
BENGALURU	1600	1800				
TRIVANDRUM	2300	2500				
CHENNAI	1000	1500				

(Source: Consumer Affairs)

Disclaimer

The information contained in this document has been compiled by Agriwatch from sources believed to be reliable, such as NHB, Agmarknet, etc. and directly from traders in mandis. However, users of this data are requested to use the information with due caution and crosscheck with other sources. This document is not, and should not be construed as an offer to sell or buy any commodities. This document may not be reproduced, distributed or published without the express consent of SFAC



