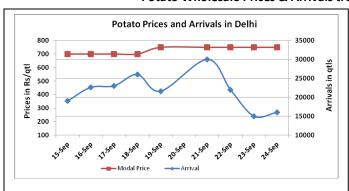
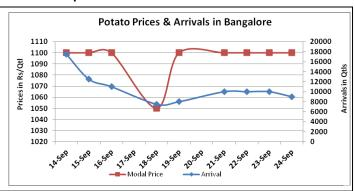
25 Sept. 2015

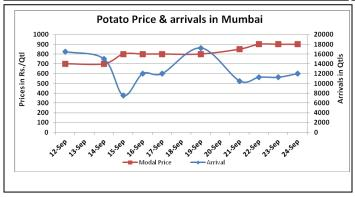
### **Potato Fundamentals:**

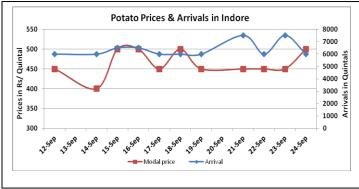
- In U.P, Approximately 45% potato has been released from the cold storages compared to last year release of 50% by August end
- In West Bengal, approximately 42 % potatoes have been released compared to last year release of 53.5% by August end.
- In Bihar, approximately 40% potato has been released from cold storage compared to last year release of 50% by August end.
- In Agra (Khandauli), modal prices are trading at Rs 521/ quintal in August month compared to last year's price of Rs 1931/ quintal during same time

### **Potato Wholesale Prices & Arrivals trend in Consumption Centers**









(Source: AGRIWATCH)

Note: The above graph is made on data collected by Agriwatch through private sources because Agmarknet data are not consistent and lots of gaps in reporting.

# Potato Prices & Arrivals in major Mandis as on 24.Sept.2015

Mandis	Khandauli	Farrukhabad	Kanpur	Indore	Bangalore	Tarkeshwar(W.B)	Burdwan (W.B)
Price (Rs./Qtl)	400-500	400-500	300-600	300-700	1000-1200	610	580
Arrivals (Qtl)	-	-	15750	6000	9000	-	-

# Potato Prices & Arrivals in major Mandis as on 23.Sept.2015

Mandis	Khandauli	Farrukhabad	Kanpur	Indore	Bangalore	Tarkeshwar(W.B)	Burdwan (W.B
Price (Rs./Qtl)	400-500	450-550	300-600	300-600	1000-1200	610	580
Arrivals (Qtl)	-	-	14250	7500	10000	-	-

(Source: Agriwatch)





25 Sept. 2015

# Potato Prices in major markets - Wholesale vs. Retail as on 24 Sept. 2015

POTATO-Wholesale and Retail Prices						
Centre	Wholesale Prices (Rs./Qtl)	Retail Prices (Rs./Qtl)				
Centre	24-Sept-15	24-Sept-15				
DELHI	1088	1700				
LUCKNOW	1000	1200				
AHMEDABAD	830	1000				
BHOPAL	900	1500				
MUMBAI	1000	2100				
JAIPUR	3000	1000				
BHUBANESHWAR	680	1000				
KOLKATA	650	1000				
HYDERABAD	1800	2000				
BENGALURU	1600	1800				
TRIVANDRUM	2300	2500				
CHENNAI	NR	NR				

(Source: Consumer Affairs)

#### Disclaimer

The information contained in this document has been compiled by Agriwatch from sources believed to be reliable, such as NHB, Agmarknet, etc. and directly from traders in mandis. However, users of this data are requested to use the information with due caution and crosscheck with other sources. This document is not, and should not be construed as an offer to sell or buy any commodities. This document may not be reproduced, distributed or published without the express consent of SFAC



