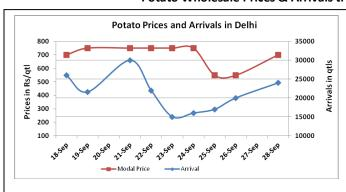
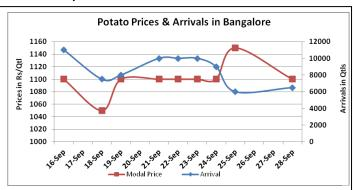
29 Sept. 2015

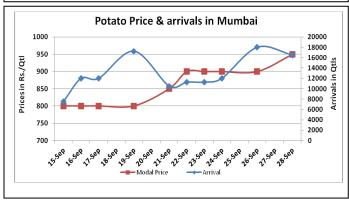
Potato Fundamentals:

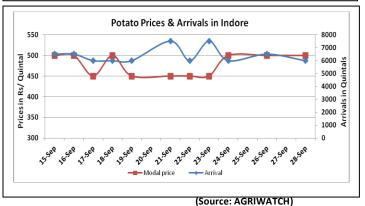
- In U.P, approximately 54% potato has been released from the cold storages compared to last year release of 57% during same time. Last year cold storage capacity utilization was 70% and this year it is 95% with a total storage capacity of 119 Lakh ton.
- In West Bengal, approximately 55% potatoes have been released compared to last year release of 60% during same time.
- In Delhi, modal prices are trading in a range of Rs 950/ quintal compared to last year price of Rs 1650/ quintal during same time.
- In Agra (Khandauli), modal prices are trading at Rs 521/ quintal compared to last year's price of Rs 1931/ quintal during same time

Potato Wholesale Prices & Arrivals trend in Consumption Centers









Note: The above graph is made on data collected by Agriwatch through private sources because Agmarknet data are not consistent and lots of gaps in reporting.

Potato Prices & Arrivals in major Mandis as on 28. Sept. 2015

Mandis	Khandauli	Farrukhabad	Kanpur	Indore	Bangalore	Tarkeshwar(W.B)	Burdwan (W.B)
Price (Rs./Qtl)	400-550	400-450	300-650	Closed	900-1300	610	580
Arrivals (Qtl)	-	-	17250	Closed	6500	-	-

Potato Prices & Arrivals in major Mandis as on 26.Sept.2015

Mandis	Khandauli	Farrukhabad	Kanpur	Indore	Bangalore	Tarkeshwar(W.B)	Burdwan (W.B
Price (Rs./Qtl)	500-550	450	300-650	300-700	NR	Closed	Closed
Arrivals (Qtl)	-	-	7500	6500	NR	Closed	Closed

(Source: Agriwatch)





29 Sept. 2015

Potato Prices in major markets - Wholesale vs. Retail as on 26 Sept. 2015

POTATO-Wholesale and Retail Prices						
Centre	Wholesale Prices (Rs./Qtl)	Retail Prices (Rs./Qtl)				
Centre	26-Sept-15	26-Sept-15				
DELHI	NR	1700				
LUCKNOW	1000	1200				
AHMEDABAD	830	1000				
BHOPAL	900	1500				
MUMBAI	950	2100				
JAIPUR	300	1000				
BHUBANESHWAR	680	1000				
KOLKATA	650	1000				
HYDERABAD	1800	2000				
BENGALURU	1600	1800				
TRIVANDRUM	2300	2500				
CHENNAI	1000	1800				

(Source: Consumer Affairs)

Disclaime

The information contained in this document has been compiled by Agriwatch from sources believed to be reliable, such as NHB, Agmarknet, etc. and directly from traders in mandis. However, users of this data are requested to use the information with due caution and crosscheck with other sources. This document is not, and should not be construed as an offer to sell or buy any commodities. This document may not be reproduced, distributed or published without the express consent of SFAC



