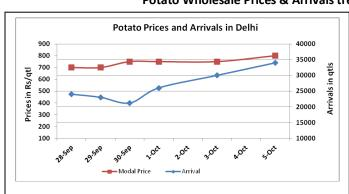
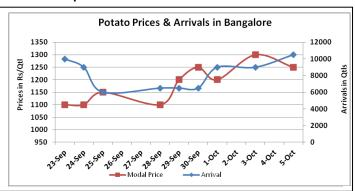
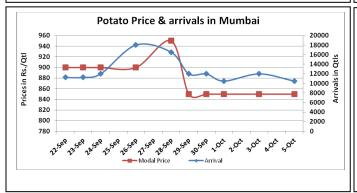
#### **Potato Fundamentals:**

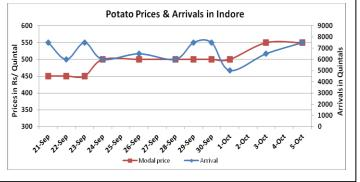
- In U.P, approximately 58% potato has been released from the cold storages compared to last year release of 62% during same time. Last year cold storage capacity utilization was 70% and this year it is 95% with a total storage capacity of 119 Lakh ton.
- In West Bengal, approximately 61% potatoes have been released compared to last year release of 65% by September end.
- In Delhi, modal prices are trading in a range of Rs 1000/ quintal compared to last year price of Rs 1800/ quintal during same time.
- In coming weeks potato prices are expected to slightly tighten up by Rs 50-Rs 100/ quintal due to festive seasons.

### **Potato Wholesale Prices & Arrivals trend in Consumption Centers**









(Source: AGRIWATCH)

Note: The above graph is made on data collected by Agriwatch through private sources because Agmarknet data are not consistent and lots of gaps in reporting.

## Potato Prices & Arrivals in major Mandis as on 5.Oct.2015

Mandis	Khandauli	Farrukhabad	Kanpur	Indore	Bangalore	Tarkeshwar(W.B)	Burdwan (W.B)
Price (Rs./Qtl)	600-700	450-500	350-600	300-800	1200-1300	610	580
Arrivals (Qtl)	36000	-	21000	7500	10500	-	-

## Potato Prices & Arrivals in major Mandis as on 3.Oct.2015

Mandis	Khandauli	Farrukhabad	Kanpur	Indore	Bangalore	Tarkeshwar(W.B)	Burdwan (W.B
Price (Rs./Qtl)	600-700	400-500	400-600	300-800	1200-1400	Closed	Closed
Arrivals (Qtl)	36000	-	14250	6500	9000	Closed	Closed

(Source: Agriwatch)





6 Oct. 2015

# Potato Prices in major markets – Wholesale vs. Retail as on 5 Oct. 2015

POTATO-Wholesale and Retail Prices						
Centre	Wholesale Prices (Rs./Qtl)	Retail Prices (Rs./Qtl)				
Centre	5-Oct-15	5-Oct-15				
DELHI	1350	1700				
LUCKNOW	1000	1200				
AHMEDABAD	1030	1200				
BHOPAL	NR	NR				
MUMBAI	950	2100				
JAIPUR	400	1200				
BHUBANESHWAR	1250	1600				
KOLKATA	650	1000				
HYDERABAD	1800	2000				
BENGALURU	1600	1800				
TRIVANDRUM	2300	2500				
CHENNAI	1200	2000				

(Source: Consumer Affairs)

#### Disclaimer

The information contained in this document has been compiled by Agriwatch from sources believed to be reliable, such as NHB, Agmarknet, etc. and directly from traders in mandis. However, users of this data are requested to use the information with due caution and crosscheck with other sources. This document is not, and should not be construed as an offer to sell or buy any commodities. This document may not be reproduced, distributed or published without the express consent of SFAC



