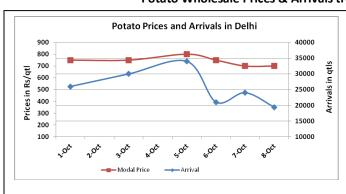
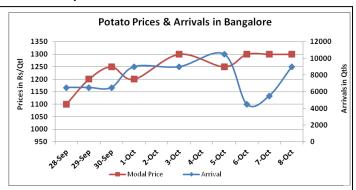
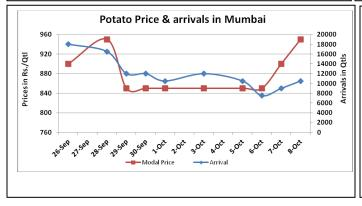
Potato Fundamentals:

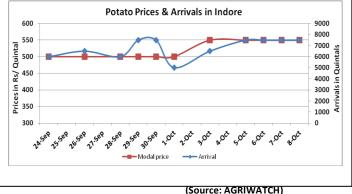
- In Delhi, modal prices are trading at Rs 800/ quintal in September compared to last year's price of Rs 2000/ quintal during same time.
- In U.P, approximately 58% potato has been released from the cold storages compared to last year release of 62% by September end.
- In West Bengal, approximately 56 % potatoes have been released compared to last year release of 64% by September end. Traders are expecting normal release of remaining potatoes from cold storages incase sowing is delayed by 15 days.
- In Bihar, approximately 55% potato has been released from cold storage compared to last year release of 60% by September end.

Potato Wholesale Prices & Arrivals trend in Consumption Centers









Note: The above graph is made on data collected by Agriwatch through private sources because Agmarknet data are not consistent and lots of gaps in reporting.

Potato Prices & Arrivals in major Mandis as on 8.Oct.2015

Mandis	Khandauli	Farrukhabad	Kanpur	Indore	Bangalore	Tarkeshwar(W.B)	Burdwan (W.B)
Price (Rs./Qtl)	700-720	500-550	350-600	300-800	1200-1400	610	580
Arrivals (Qtl)	54000	-	18750	7500	9000	-	-

Potato Prices & Arrivals in major Mandis as on 7.Oct.2015

Mandis	Khandauli	Farrukhabad	Kanpur	Indore	Bangalore	Tarkeshwar(W.B)	Burdwan (W.B
Price (Rs./Qtl)	700-720	450-550	350-600	300-800	1200-1400	610	580
Arrivals (Qtl)	54000	-	18000	7500	5500	-	-

(Source: Agriwatch)





Potato Prices in major markets - Wholesale vs. Retail as on 8 Oct. 2015

POTATO-Wholesale and Retail Prices						
Centre	Wholesale Prices (Rs./Qtl)	Retail Prices (Rs./Qtl)				
Centre	8-Oct-15	8-Oct-15				
DELHI	1500	1800				
LUCKNOW	1000	1200				
AHMEDABAD	1030	1200				
BHOPAL	900	1500				
MUMBAI	1000	2200				
JAIPUR	400	1000				
BHUBANESHWAR	700	1000				
KOLKATA	650	1000				
HYDERABAD	1800	2000				
BENGALURU	NR	1800				
TRIVANDRUM	2300	2500				
CHENNAI	1200	2300				

(Source: Consumer Affairs)

Disclaime

The information contained in this document has been compiled by Agriwatch from sources believed to be reliable, such as NHB, Agmarknet, etc. and directly from traders in mandis. However, users of this data are requested to use the information with due caution and crosscheck with other sources. This document is not, and should not be construed as an offer to sell or buy any commodities. This document may not be reproduced, distributed or published without the express consent of SFAC



