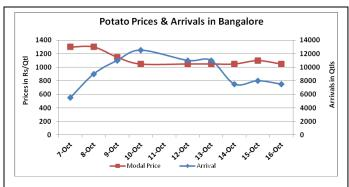
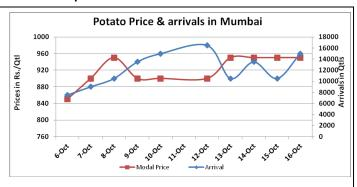
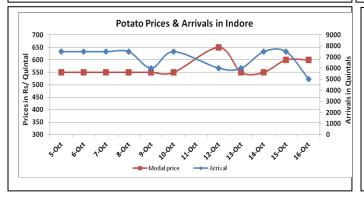
#### **Potato Fundamentals:**

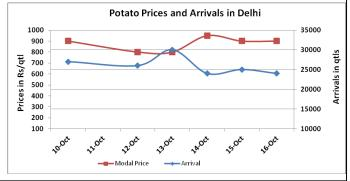
- In West Bengal, approximately 67% potatoes have been released compared to last year release of 70% during this time.
- In Bihar, approximately 59% potato has been released from cold storage compared to last year release of 65% during this time.
- In U.P, approximately 64% potato has been released from the cold storages compared to last year release of 67% during same time.
- In benchmark market Agra (khandauli), modal prices are expected to remain rise and trade between Rs 600-Rs 700/ quintal in coming days due to higher demand because of "Navratri" festivals.

## **Potato Wholesale Prices & Arrivals trend in Consumption Centers**









(Source: AGRIWATCH)

Note: The above graph is made on data collected by Agriwatch through private sources because Agmarknet data are not consistent and lots of gaps in reporting.

## Potato Prices & Arrivals in major Mandis as on 16.Oct.2015

| Mandis          | Khandauli | Farrukhabad | Kanpur  | Indore  | Bangalore | Tarkeshwar(W.B) | Burdwan (W.B) |
|-----------------|-----------|-------------|---------|---------|-----------|-----------------|---------------|
| Price (Rs./Qtl) | 700-800   | 550-600     | 400-800 | 300-900 | 1000-1100 | 600             | 580           |
| Arrivals (Qtl)  | 54000     | -           | 19500   | 5000    | 10000     | -               | -             |

# Potato Prices & Arrivals in major Mandis as on 15.Oct.2015

| Mandis          | Khandauli | Farrukhabad | Kanpur  | Indore  | Bangalore | Tarkeshwar(W.B) | Burdwan (W.B |
|-----------------|-----------|-------------|---------|---------|-----------|-----------------|--------------|
| Price (Rs./Qtl) | 700-800   | 450-500     | 400-900 | 300-900 | 1000-1200 | 610             | 580          |
| Arrivals (Qtl)  | 63000     | -           | 18000   | 7500    | 8000      | -               | -            |

(Source: Agriwatch)





Potato Prices in major markets - Wholesale vs. Retail as on 16 Oct. 2015

| POTATO-Wholesale and Retail Prices |                            |                                      |  |  |  |  |
|------------------------------------|----------------------------|--------------------------------------|--|--|--|--|
| Centre                             | Wholesale Prices (Rs./Qtl) | Retail Prices (Rs./Qtl)<br>16-Oct-15 |  |  |  |  |
| Centre                             | 16-Oct-15                  |                                      |  |  |  |  |
| DELHI                              | 1350                       | 1900                                 |  |  |  |  |
| LUCKNOW                            | 1000                       | 1200                                 |  |  |  |  |
| AHMEDABAD                          | 1030                       | 1200                                 |  |  |  |  |
| BHOPAL                             | 900                        | 1500                                 |  |  |  |  |
| MUMBAI                             | 950                        | 2200                                 |  |  |  |  |
| JAIPUR                             | 500                        | 1000                                 |  |  |  |  |
| BHUBANESHWAR                       | 680                        | 1000                                 |  |  |  |  |
| KOLKATA                            | 650                        | 1000                                 |  |  |  |  |
| HYDERABAD                          | 1800                       | 2000                                 |  |  |  |  |
| BENGALURU                          | NR                         | 2000                                 |  |  |  |  |
| TRIVANDRUM                         | 2300                       | 2500                                 |  |  |  |  |
| CHENNAI                            | 1200                       | 2100                                 |  |  |  |  |

(Source: Consumer Affairs)

#### Disclaimer

The information contained in this document has been compiled by Agriwatch from sources believed to be reliable, such as NHB, Agmarknet, etc. and directly from traders in mandis. However, users of this data are requested to use the information with due caution and crosscheck with other sources. This document is not, and should not be construed as an offer to sell or buy any commodities. This document may not be reproduced, distributed or published without the express consent of SFAC



