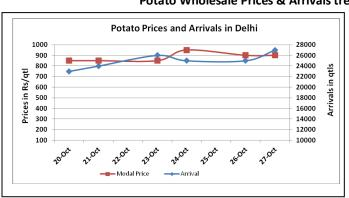
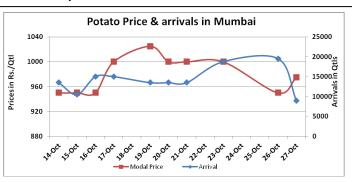
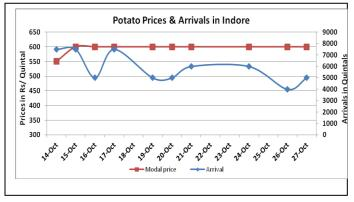
Potato Fundamentals:

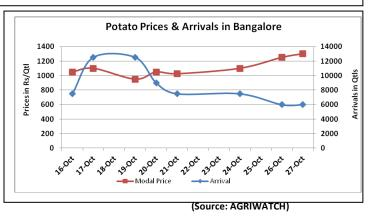
- In West Bengal, approximately 70% potatoes have been released compared to last year release of 80% during this time.
- In Bihar, approximately 65% potato has been released from cold storage compared to last year release of 70% during this time.
- In U.P, approximately 70% potato has been released from the cold storages compared to last year release which is almost similar. Sowing was delayed in few of the regions which may support the prices in coming days.
- In Delhi, modal prices are trading in a range of Rs 1300/ quintal compared to last year price of Rs 2400/ quintal during same time.

Potato Wholesale Prices & Arrivals trend in Consumption Centers









Note: The above graph is made on data collected by Agriwatch through private sources because Agmarknet data are not consistent and lots of gaps in reporting.

Potato Prices & Arrivals in major Mandis as on 27.Oct.2015

Mandis	Khandauli	Farrukhabad	Kanpur	Indore	Bangalore	Tarkeshwar (W.B)	Burdwan (W.B)
Price (Rs./Qtl)	600-700	600-825	500-800	300-900	1200-1400	680	600
Arrivals (Qtl)	72000	-	18750	5000	6000	-	-

Potato Prices & Arrivals in major Mandis as on 26.Oct.2015

Mandis	Khandauli	Farrukhabad	Kanpur	Indore	Bangalore	Tarkeshwar(W.B)	Burdwan (W.B
Price (Rs./Qtl)	600-700	600-700	500-800	300-900	1200-1300	NR	NR
Arrivals (Qtl)	72000	-	27000	4000	6000	NR	NR

(Source: Agriwatch)





Potato Prices in major markets - Wholesale vs. Retail as on 27 Oct. 2015

POTATO-Wholesale and Retail Prices						
Centre	Wholesale Prices (Rs./Qtl)	Retail Prices (Rs./Qtl)				
Centre	27-Oct-15	27-Oct-15				
DELHI	NR	NR				
LUCKNOW	NR	NR				
AHMEDABAD	1030	1200				
BHOPAL	NR	NR				
MUMBAI	1200	2100				
JAIPUR	400	900				
BHUBANESHWAR	NR	NR				
KOLKATA	NR	NR				
HYDERABAD	1800	2000				
BENGALURU	NR	2000				
TRIVANDRUM	2800	3000				
CHENNAI	900	1400				

(Source: Consumer Affairs)

Disclaime

The information contained in this document has been compiled by Agriwatch from sources believed to be reliable, such as NHB, Agmarknet, etc. and directly from traders in mandis. However, users of this data are requested to use the information with due caution and crosscheck with other sources. This document is not, and should not be construed as an offer to sell or buy any commodities. This document may not be reproduced, distributed or published without the express consent of SFAC



