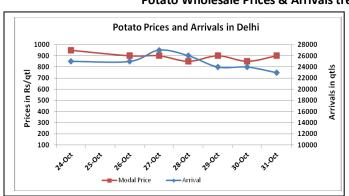
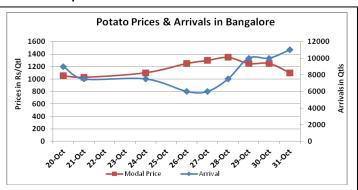
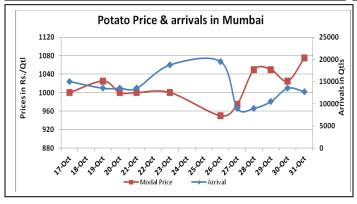
Potato Fundamentals:

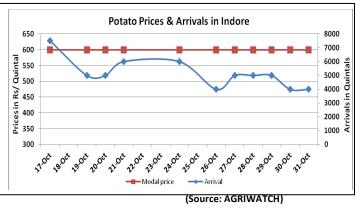
- Mixed sentiment witnessed in Potato major spot market on Saturday.
- In Delhi, modal prices are trading in a range of Rs 1300/ quintal compared to last year price of Rs 2400/ quintal during same time.
- In West Bengal, approximately 70% potatoes have been released compared to last year release of 80% during this time.
- In Bihar, approximately 65% potato has been released from cold storage compared to last year release of 70% during this time.
- In U.P, approximately 70% potato has been released from the cold storages compared to last year release which is almost similar. Sowing was delayed in few of the regions which may support the prices in coming days.

Potato Wholesale Prices & Arrivals trend in Consumption Centers









Note: The above graph is made on data collected by Agriwatch through private sources because Agmarknet data are not consistent and lots of gaps in reporting.

Potato Prices & Arrivals in major Mandis as on 31.Oct.2015

Mandis	Khandauli	Farrukhabad	Kanpur	Indore	Bangalore	Tarkeshwar (W.B)	Burdwan (W.B)
Price (Rs./Qtl)	700-800	800-850	500-850	300-900	1000-1200	Closed	Closed
Arrivals (Qtl)	63000	-	18750	4000	11000	Closed	Closed

Potato Prices & Arrivals in major Mandis as on 30.Oct.2015

Mandis	Khandauli	Farrukhabad	Kanpur	Indore	Bangalore	Tarkeshwar(W.B)	Burdwan (W.B
Price (Rs./Qtl)	700-800	750-850	500-800	300-900	1200-1300	680	600
Arrivals (Qtl)	72000	-	18750	4000	10000	-	-





(Source: Agriwatch)

Potato Prices in major markets - Wholesale vs. Retail as on 30 Oct. 2015

POTATO-Wholesale and Retail Prices					
Centre	Wholesale Prices (Rs./Qtl)	Retail Prices (Rs./Qtl)			
Centre	30-Oct-15	30-Oct-15			
DELHI	NR	NR			
LUCKNOW	1000	1200			
AHMEDABAD	1030	1200			
BHOPAL	800	1000			
MUMBAI	1200	2100			
JAIPUR	400	900			
BHUBANESHWAR	760	1000			
KOLKATA	650	1000			
HYDERABAD	1800	2000			
BENGALURU	1600	2000			
TRIVANDRUM	2800	3000			
CHENNAI	1000	1700			

(Source: Consumer Affairs)

Disclaimer

The information contained in this document has been compiled by Agriwatch from sources believed to be reliable, such as NHB, Agmarknet, etc. and directly from traders in mandis. However, users of this data are requested to use the information with due caution and crosscheck with other sources. This document is not, and should not be construed as an offer to sell or buy any commodities. This document may not be reproduced, distributed or published without the express consent of SFAC



