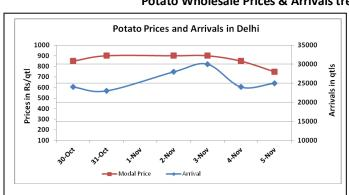
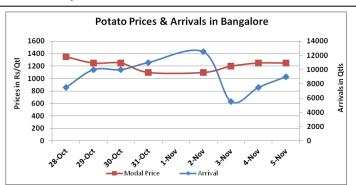
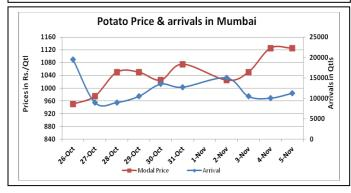
Potato Fundamentals:

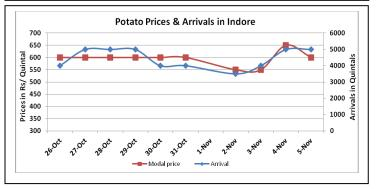
- In Delhi, modal prices are trading in a range of Rs 1300/ quintal compared to last year price of Rs 2400/ quintal during same time. Fresh crop from Punjab and Himanchal Pradesh are fetching higher prices.
- According to trade sources, fresh crop from Punjab is expected to arrive in market full fledge after mid
 November. Though smaller quantity is already arriving in market.
- In West Bengal, prices have surged by Rs 150/ quintal and release of potato was higher because of lower supply from U.P to T.N, A.P and Chattisgarh which has pushed up the supply of potatoes from West Bengal.
- In U.P, approximately 72% potato has been released from the cold storages compared to last year release which is almost similar. Sowing was delayed in few of the regions which may support the prices of remaining potatoes in the cold storages.

Potato Wholesale Prices & Arrivals trend in Consumption Centers









(Source: AGRIWATCH)

Note: The above graph is made on data collected by Agriwatch through private sources because Agmarknet data are not consistent and lots of gaps in reporting.

Potato Prices & Arrivals in major Mandis as on 05.Nov.2015

Mandis	Khandauli	Farrukhabad	Kanpur	Indore	Bangalore	Tarkeshwar (W.B)	Burdwan (W.B)
Price (Rs./Qtl)	700-750	800-850	500-800	300-900	1200-1300	760	720
Arrivals (Qtl)	67500	-	26250	5000	9000	-	-

Potato Prices & Arrivals in major Mandis as on 04.Nov.2015

		<u> </u>					
Mandis	Khandauli	Farrukhabad	Kanpur	Indore	Bangalore	Tarkeshwar(W.B)	Burdwan (W.B
Price (Rs./Qtl)	700-750	800-850	500-900	300-1000	1200-1300	800	760
Arrivals (Qtl)	72000	-	19500	5000	7500	-	-

(Source: Agriwatch)





6 Nov. 2015

Potato Prices in major markets - Wholesale vs. Retail as on 05 Nov. 2015

POTATO-Wholesale and Retail Prices						
Centre	Wholesale Prices (Rs./Qtl)	Retail Prices (Rs./Qtl)				
Centre	05-Nov-15	05-Nov-15				
DELHI	1025	2400				
LUCKNOW	NR	NR				
AHMEDABAD	1030	1200				
BHOPAL	800	1000				
MUMBAI	1100	2100				
JAIPUR	NR	NR				
BHUBANESHWAR	900	1200				
KOLKATA	700	1000				
HYDERABAD	1800	2000				
BENGALURU	1700	2000				
TRIVANDRUM	2800	3000				
CHENNAI	1000	1500				

(Source: Consumer Affairs)

Disclaime

The information contained in this document has been compiled by Agriwatch from sources believed to be reliable, such as NHB, Agmarknet, etc. and directly from traders in mandis. However, users of this data are requested to use the information with due caution and crosscheck with other sources. This document is not, and should not be construed as an offer to sell or buy any commodities. This document may not be reproduced, distributed or published without the express consent of SFAC



