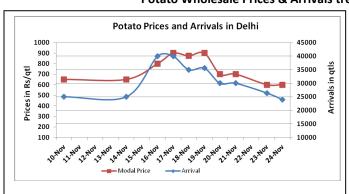
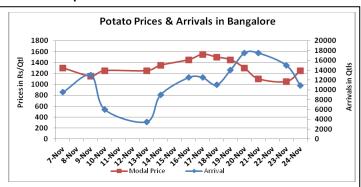
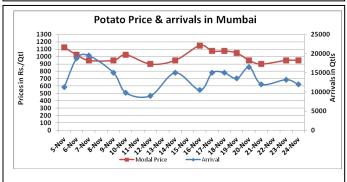
# **Potato Fundamentals:**

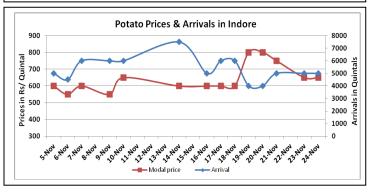
- In Punjab, potato area is approximately 3% higher than last year's area of 87000 hectares. According to trade sources crop condition is good because of appropriate weather condition.
- According to trade sources, fresh crop from Punjab has started arriving in market. In Delhi, Prices of fresh crop from Punjab is trading at Rs 900-1000/quintal.
- In Delhi, modal prices are trading in a range of Rs 879/ quintal compared to last year price of Rs 1870/ quintal during same time.
- Across the country prices of potatoes are expected to come down ahead with increase in arrival of "Kachha Aloo" from U.P and West Bengal.

### Potato Wholesale Prices & Arrivals trend in Consumption Centers









(Source: AGRIWATCH)

Note: The above graph is made on data collected by Agriwatch through private sources because Agmarknet data are not consistent and lots of gaps in reporting.

# Potato Prices & Arrivals in major Mandis as on 24.Nov.2015

Mandis	Khandauli	Farrukhabad	Kanpur	Indore	Bangalore	Tarkeshwar (W.B)	Burdwan (W.B)
Price (Rs./Qtl)	700-750	500-500	300-500	300-1000	1200-1300	900	820
Arrivals (Qtl)	63000	2250	29250	5000	10900	-	-

# Potato Prices & Arrivals in major Mandis as on 23.Nov.2015

Mandis	Khandauli	Farrukhabad	Kanpur	Indore	Bangalore	Tarkeshwar(W.B)	Burdwan (W.B
Price (Rs./Qtl)	700-750	600-600	300-500	300-1000	1000-1100	900	820
Arrivals (Qtl)	63000	3000	36000	5000	15000	-	-

(Source: Agriwatch)





Potato Prices in major markets - Wholesale vs. Retail as on 24 Nov. 2015

POTATO-Wholesale and Retail Prices						
Centre	Wholesale Prices (Rs./Qtl)	Retail Prices (Rs./Qtl)				
Centre	24-Nov-15	24-Nov-15				
DELHI	850	2200				
LUCKNOW	1050	1200				
AHMEDABAD	1030	1200				
BHOPAL	800	1000				
MUMBAI	1200	2100				
JAIPUR	400	1000				
BHUBANESHWAR	1000	1300				
KOLKATA	850	1100				
HYDERABAD	1800	2000				
BENGALURU	NR	NR				
TRIVANDRUM	3200	3500				
CHENNAI	1400	2500				

(Source: Consumer Affairs)

#### Disclaime

The information contained in this document has been compiled by Agriwatch from sources believed to be reliable, such as NHB, Agmarknet, etc. and directly from traders in mandis. However, users of this data are requested to use the information with due caution and crosscheck with other sources. This document is not, and should not be construed as an offer to sell or buy any commodities. This document may not be reproduced, distributed or published without the express consent of SFAC



