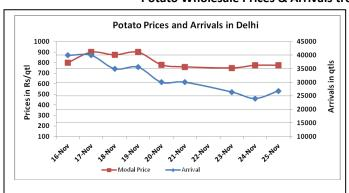
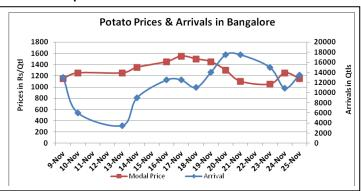
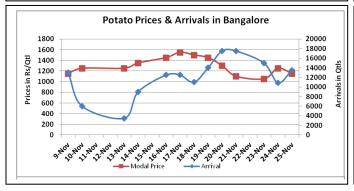
### **Potato Fundamentals:**

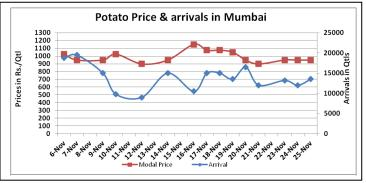
- In West Bengal, stored potato is expected to last for next one week.. Local fresh crop is expected to arrive in market from mid December.
- According to trade sources, fresh crop from Punjab has started arriving in market. In Delhi, Prices of fresh crop from Punjab is trading at Rs 900-1000/quintal.
- In Delhi, modal prices are trading in a range of Rs 879/ quintal compared to last year price of Rs 1870/ quintal during same time.
- Across the country prices of potatoes are expected to come down ahead with increase in arrival of "Kachha Aloo" from U.P and West Bengal.

### **Potato Wholesale Prices & Arrivals trend in Consumption Centers**









(Source: AGRIWATCH)

Note: The above graph is made on data collected by Agriwatch through private sources because Agmarknet data are not consistent and lots of gaps in reporting.

# Potato Prices & Arrivals in major Mandis as on 25.Nov.2015

Mandis	Khandauli	Farrukhabad	Kanpur	Indore	Bangalore	Tarkeshwar (W.B)	Burdwan (W.B)
Price (Rs./Qtl)	700-750	450-500	300-700	300-900	1100-1200	900	820
Arrivals (Qtl)	72000	6750	30750	7500	13500	-	-

# Potato Prices & Arrivals in major Mandis as on 24.Nov.2015

	Mandis	Khandauli	Farrukhabad	Kanpur	Indore	Bangalore	Tarkeshwar(W.B)	Burdwan (W.B
Pric	ce (Rs./QtI)	700-750	500-500	300-500	300-1000	1200-1300	900	820
Arr	rivals (Qtl)	63000	2250	29250	5000	10900	-	1

(Source: Agriwatch)





Potato Prices in major markets - Wholesale vs. Retail as on 25 Nov. 2015

POTATO-Wholesale and Retail Prices					
Centre	Wholesale Prices (Rs./Qtl)	Retail Prices (Rs./Qtl)			
Centre	25-Nov-15	25-Nov-15			
DELHI	850	2200			
LUCKNOW	NR	NR			
AHMEDABAD	1030	1200			
BHOPAL	800	1000			
MUMBAI	NR	2100			
JAIPUR	NR	NR			
BHUBANESHWAR	NR	NR			
KOLKATA	850	1100			
HYDERABAD	1800	2000			
BENGALURU	1800	2200			
TRIVANDRUM	3200	3500			
CHENNAI	1500	2700			

(Source: Consumer Affairs)

### Disclaime

The information contained in this document has been compiled by Agriwatch from sources believed to be reliable, such as NHB, Agmarknet, etc. and directly from traders in mandis. However, users of this data are requested to use the information with due caution and crosscheck with other sources. This document is not, and should not be construed as an offer to sell or buy any commodities. This document may not be reproduced, distributed or published without the express consent of SFAC



