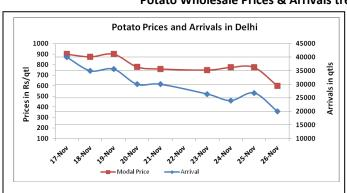
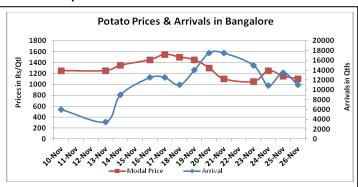
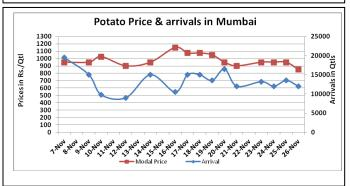
Potato Fundamentals:

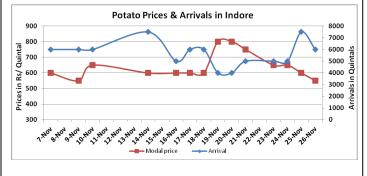
- In West Bengal approximately 80% of potatoes have been released so far. Local fresh crop is expected to arrive in market from mid December.
- According to trade sources, fresh crop from Punjab has started arriving in market. In Delhi, Prices of fresh crop from Punjab is trading at Rs 900-1000/quintal.
- In Delhi, modal prices are trading in a range of Rs 879/ quintal compared to last year price of Rs 1870/ quintal during same time.
- Across the country prices of potatoes are expected to come down ahead with increase in arrival of "Kachha Aloo" from U.P and West Bengal.

Potato Wholesale Prices & Arrivals trend in Consumption Centers









(Source: AGRIWATCH)

Note: The above graph is made on data collected by Agriwatch through private sources because Agmarknet data are not consistent and lots of gaps in reporting.

Potato Prices & Arrivals in major Mandis as on 25.Nov.2015

| Mandis | Khandauli | Farrukhabad | Kanpur | Indore | Bangalore | Tarkeshwar (W.B) | Burdwan (W.B) |
|-----------------|-----------|-------------|---------|---------|-----------|------------------|---------------|
| Price (Rs./Qtl) | 700-750 | 450-500 | 300-600 | 300-800 | 800-1400 | 860 | 780 |
| Arrivals (Qtl) | 72000 | 5250 | 24750 | 6000 | 11000 | - | - |

Potato Prices & Arrivals in major Mandis as on 24.Nov.2015

| Mandis | Khandauli | Farrukhabad | Kanpur | Indore | Bangalore | Tarkeshwar(W.B) | Burdwan (W.B |
|-----------------|-----------|-------------|---------|---------|-----------|-----------------|--------------|
| Price (Rs./Qtl) | 700-750 | 450-500 | 300-700 | 300-900 | 1100-1200 | 900 | 820 |
| Arrivals (Qtl) | 72000 | 6750 | 30750 | 7500 | 13500 | - | - |

(Source: Agriwatch)





Potato Prices in major markets - Wholesale vs. Retail as on 26 Nov. 2015

| POTATO-Wholesale and Retail Prices | | | | | |
|------------------------------------|----------------------------|-------------------------|--|--|--|
| Centre | Wholesale Prices (Rs./Qtl) | Retail Prices (Rs./Qtl) | | | |
| Centre | 26-Nov-15 | 26-Nov-15 | | | |
| DELHI | 850 | 2200 | | | |
| LUCKNOW | 1000 | 1200 | | | |
| AHMEDABAD | 1030 | 1200 | | | |
| BHOPAL | 800 | 1000 | | | |
| MUMBAI | 1200 | 2100 | | | |
| JAIPUR | 400 | 1000 | | | |
| BHUBANESHWAR | 1000 | 1300 | | | |
| KOLKATA | 850 | 1100 | | | |
| HYDERABAD | 1800 | 2000 | | | |
| BENGALURU | 1800 | 2200 | | | |
| TRIVANDRUM | 3200 | 3500 | | | |
| CHENNAI | 1500 | 2700 | | | |

(Source: Consumer Affairs)

Disclaime

The information contained in this document has been compiled by Agriwatch from sources believed to be reliable, such as NHB, Agmarknet, etc. and directly from traders in mandis. However, users of this data are requested to use the information with due caution and crosscheck with other sources. This document is not, and should not be construed as an offer to sell or buy any commodities. This document may not be reproduced, distributed or published without the express consent of SFAC



