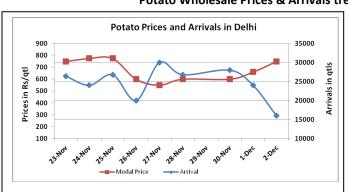
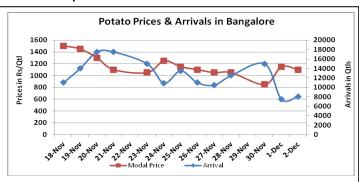
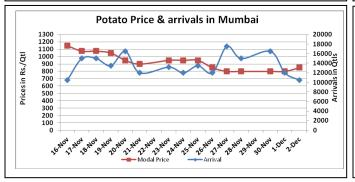
Potato Fundamentals:

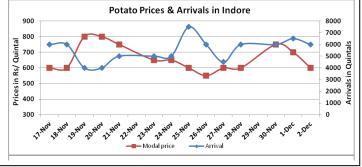
- In Delhi, modal prices are trading around Rs 1050/ quintal compared to last year price of Rs 1800/ quintal during same time.
- In West Bengal approximately 90% of potatoes have been released so far. Traders are expecting that remaining potatoes may last till mid January.
- In West Bengal so far 40% sowing is completed as per trade sources. Hybrid potato or "Kachha Aloo" is sown less this year due to lower prices during sowing time.
- Fresh crop from Punjab has started arriving in market. According to trade sources crop area is approximately 3% higher than last year and crop condition is good because of favorable weather condition.

Potato Wholesale Prices & Arrivals trend in Consumption Centers









Source: AGRIWATCH)

Note: The above graph is made on data collected by Agriwatch through private sources because Agmarknet data are not consistent and lots of gaps in reporting.

Potato Prices & Arrivals in major Mandis as on 02.Dec.2015

| Mandis | Khandauli | Farrukhabad | Kanpur | Indore | Bangalore | Tarkeshwar (W.B) | Burdwan (W.B) |
|-----------------|-----------|-------------|----------|---------|-----------|------------------|---------------|
| Price (Rs./Qtl) | 600-1200 | 750-800 | 700-1200 | 300-900 | 1000-1200 | 810 | 760 |
| Arrivals (Qtl) | 54000 | 22500 | 22800 | 6000 | 8000 | - | - |

Potato Prices & Arrivals in major Mandis as on 01.Dec.2015

| Mandis | Khandauli | Farrukhabad | Kanpur | Indore | Bangalore | Tarkeshwar(W.B) | Burdwan (W.B |
|-----------------|-----------|-------------|----------|---------|-----------|-----------------|--------------|
| Price (Rs./Qtl) | 700-1000 | 700-850 | 700-1000 | 500-900 | 1100-1200 | 810 | 760 |
| Arrivals (Qtl) | 54900 | 10500 | 24750 | 6500 | 7500 | - | - |

(Source: Agriwatch)





Potato Prices in major markets - Wholesale vs. Retail as on 02 Dec. 2015

| POTATO-Wholesale and Retail Prices | | | | | | |
|------------------------------------|----------------------------|-------------------------|--|--|--|--|
| Centre | Wholesale Prices (Rs./Qtl) | Retail Prices (Rs./Qtl) | | | | |
| Centre | 02-Dec-15 | 02-Dec-15 | | | | |
| DELHI | 638 | 2100 | | | | |
| LUCKNOW | 1000 | 1200 | | | | |
| AHMEDABAD | 1030 | 1200 | | | | |
| BHOPAL | 1000 | 1200 | | | | |
| MUMBAI | 1000 | 2000 | | | | |
| JAIPUR | 300 | 900 | | | | |
| BHUBANESHWAR | 900 | 1200 | | | | |
| KOLKATA | 850 | 1100 | | | | |
| HYDERABAD | 1800 | 2000 | | | | |
| BENGALURU | 1800 | 2200 | | | | |
| TRIVANDRUM | 3800 | 4200 | | | | |
| CHENNAI | NR | NR | | | | |

(Source: Consumer Affairs)

The information contained in this document has been compiled by Agriwatch from sources believed to be reliable, such as NHB, Agmarknet, etc. and directly from traders in mandis. However, users of this data are requested to use the information with due caution and crosscheck with other sources. This document is not, and should not be construed as an offer to sell or buy any commodities. This document may not be reproduced, distributed or published without the express consent of SFAC



