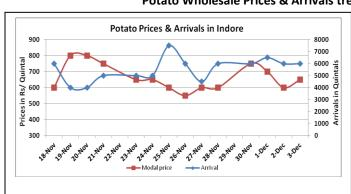
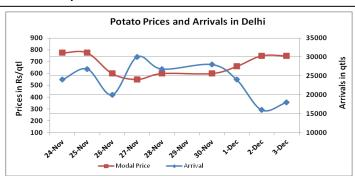
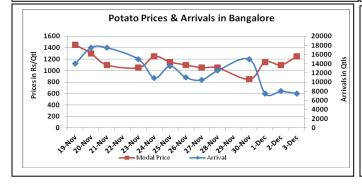
Potato Fundamentals:

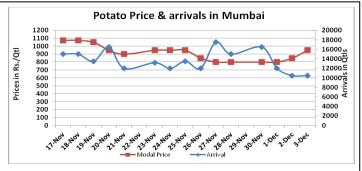
- In West Bengal approximately 94% of potatoes have been released so far. Traders are expecting that remaining potatoes may last till mid January.
- In West Bengal so far 50% sowing is completed as per trade sources. Sowing is delayed this year due to unfavorable weather conditions as its raining continuously from last 2-3 days.
- Fresh crop from Punjab and fewer parts of U.P has started arriving in market. According to trade sources crop condition in Punjab is good because of favorable weather condition.
- In U.P, approximately 5-7% crop is remaining in cold storages. According to trade sources rabi sowing is almost similar to previous year but climatic condition are not at par which may affect the production but situation is expected to be cleared after mid January.

Potato Wholesale Prices & Arrivals trend in Consumption Centers









(Source: AGRIWATCH)

Note: The above graph is made on data collected by Agriwatch through private sources because Agmarknet data are not consistent and lots of gaps in reporting.

Potato Prices & Arrivals in major Mandis as on 03.Dec.2015

| Mandis | Khandauli | Farrukhabad | Kanpur | Indore | Bangalore | Tarkeshwar (W.B) | Burdwan (W.B) |
|-----------------|-----------|-------------|----------|----------|-----------|------------------|---------------|
| Price (Rs./Qtl) | 1000-1100 | 850-900 | 600-1000 | 300-1000 | 1200-1300 | 810 | 760 |
| Arrivals (Qtl) | 54000 | 15000 | 27750 | 6000 | 7500 | - | - |

Potato Prices & Arrivals in major Mandis as on 02.Dec.2015

| Mandis | Khandauli | Farrukhabad | Kanpur | Indore | Bangalore | Tarkeshwar(W.B) | Burdwan (W.B |
|-----------------|-----------|-------------|----------|---------|-----------|-----------------|--------------|
| Price (Rs./Qtl) | 600-1200 | 750-800 | 700-1200 | 300-900 | 1000-1200 | 810 | 760 |
| Arrivals (Qtl) | 54000 | 22500 | 22800 | 6000 | 8000 | - | - |

(Source: Agriwatch)





04 Dec. 2015

Potato Prices in major markets - Wholesale vs. Retail as on 03 Dec. 2015

| POTATO-Wholesale and Retail Prices | | | | | | |
|------------------------------------|----------------------------|-------------------------|--|--|--|--|
| Centre | Wholesale Prices (Rs./Qtl) | Retail Prices (Rs./Qtl) | | | | |
| Centre | 03-Dec-15 | 03-Dec-15 | | | | |
| DELHI | 663 | 1800 | | | | |
| LUCKNOW | 1000 | 1200 | | | | |
| AHMEDABAD | 1030 | 1200 | | | | |
| BHOPAL | NR | NR | | | | |
| MUMBAI | 1000 | 2000 | | | | |
| JAIPUR | NR | NR | | | | |
| BHUBANESHWAR | 900 | 1200 | | | | |
| KOLKATA | 850 | 1100 | | | | |
| HYDERABAD | 1800 | 2000 | | | | |
| BENGALURU | 1800 | 2200 | | | | |
| TRIVANDRUM | 3800 | 4200 | | | | |
| CHENNAI | 2000 | 3200 | | | | |

(Source: Consumer Affairs)

Disclaime

The information contained in this document has been compiled by Agriwatch from sources believed to be reliable, such as NHB, Agmarknet, etc. and directly from traders in mandis. However, users of this data are requested to use the information with due caution and crosscheck with other sources. This document is not, and should not be construed as an offer to sell or buy any commodities. This document may not be reproduced, distributed or published without the express consent of SFAC



