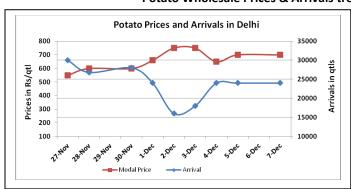
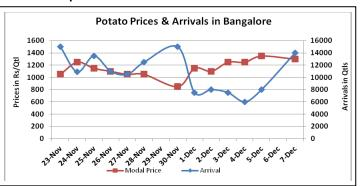
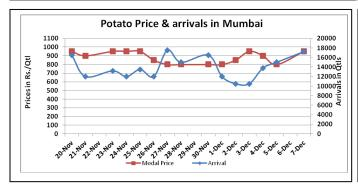
Potato Fundamentals:

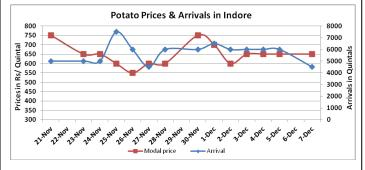
- In U.P, rabi sowing is almost similar to previous year but climatic condition are not at par which may affect the production but situation is expected to be cleared after mid January.
- In West Bengal so far 50% sowing is completed as per trade sources. Sowing is delayed this year due to unfavorable weather conditions.
- In West Bengal approximately 93% of potatoes have been released so far. Normally by 10th of December sowing is completed but this year it's delayed because of unfavorable weather conditions.
- Fresh crop from Punjab and fewer parts of U.P has started arriving in market. According to trade sources crop condition in Punjab is good because of favorable weather condition.

Potato Wholesale Prices & Arrivals trend in Consumption Centers









Source: AGRIWATCH)

Note: The above graph is made on data collected by Agriwatch through private sources because Agmarknet data are not consistent and lots of gaps in reporting.

Potato Prices & Arrivals in major Mandis as on 07.Dec.2015

Mandis	Khandauli	Farrukhabad	Kanpur	Indore	Bangalore	Tarkeshwar (W.B)	Burdwan (W.B)
Price (Rs./Qtl)	1000-1050	450-500	400-700	300-1000	1200-1400	810	760
Arrivals (Qtl)	46260	23250	36750	4500	14000	-	-

Potato Prices & Arrivals in major Mandis as on 05.Dec.2015

Mandis	Khandauli	Farrukhabad	Kanpur	Indore	Bangalore	Tarkeshwar(W.B)	Burdwan (W.B
Price (Rs./Qtl)	1000-1200	500-600	500-700	NR	1100-1600	Closed	Closed
Arrivals (Qtl)	46260	22500	37500	NR	8000	Closed	Closed

(Source: Agriwatch)





Market Intelligence System

Daily Potato Report

08 Dec. 2015

Potato Prices in major markets - Wholesale vs. Retail as on 07 Dec. 2015

POTATO-Wholesale and Retail Prices						
Centre	Wholesale Prices (Rs./Qtl)	Retail Prices (Rs./Qtl)				
Centre	07-Dec-15	07-Dec-15				
DELHI	638	1800				
LUCKNOW	1000	1200				
AHMEDABAD	1030	1200				
BHOPAL	1200	1500				
MUMBAI	1000	2000				
JAIPUR	200	800				
BHUBANESHWAR	880	1200				
KOLKATA	850	1100				
HYDERABAD	1800	2000				
BENGALURU	1800	2200				
TRIVANDRUM	3800	4200				
CHENNAI	1500	2600				

(Source: Consumer Affairs)

Disclaimer

The information contained in this document has been compiled by Agriwatch from sources believed to be reliable, such as NHB, Agmarknet, etc. and directly from traders in mandis. However, users of this data are requested to use the information with due caution and crosscheck with other sources. This document is not, and should not be construed as an offer to sell or buy any commodities. This document may not be reproduced, distributed or published without the express consent of SFAC



