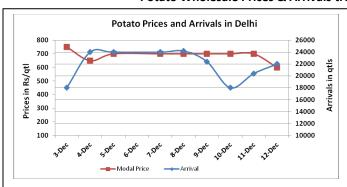
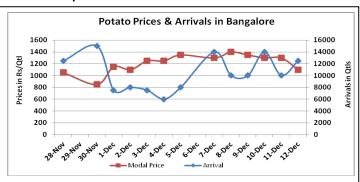
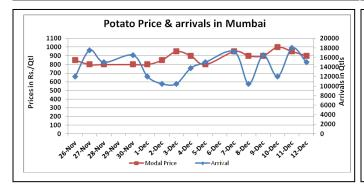
Potato Fundamentals:

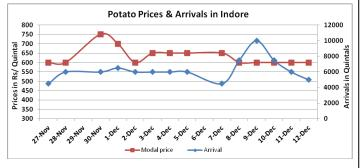
- In West Bengal, normally by 10th of December sowing is completed but this year it's delayed by 10-15 days due to unfavorable weather conditions during sowing time. it is expected that sowing may get completed by 20th December.
- In West Bengal, Hybrid potato or "Kachha Aloo" is sown less this year due to lower prices during sowing time. "Kachha Aloo" is expected to arrive in market from December last.
- In U.P, Rabi sowing is almost similar to previous year but climatic conditions are not at par and may affect the production but situation is expected to be cleared after mid January.
- In M.P, approximately 80% crop of the total production is of processing variety. Fresh crop has started arriving in market and varieties arriving in market are Atlanta, FC3 and 1533.

Potato Wholesale Prices & Arrivals trend in Consumption Centers









(Source: AGRIWATCH)

Note: The above graph is made on data collected by Agriwatch through private sources because Agmarknet data are not consistent and lots of gaps in reporting.

Potato Prices & Arrivals in major Mandis as on 12.Dec.2015

Mandis	Khandauli	Farrukhabad	Kanpur	Indore	Bangalore	Tarkeshwar (W.B)	Burdwan (W.B)
Price (Rs./Qt	l) 600-750	500-600	400-700	300-900	1000-1200	Closed	Closed
Arrivals (Qtl	28080	18750	23250	5000	12500	Closed	Closed

Potato Prices & Arrivals in major Mandis as on 11.Dec.2015

Mandis	Khandauli	Farrukhabad	Kanpur	Indore	Bangalore	Tarkeshwar(W.B)	Burdwan (W.B
Price (Rs./Qtl)	600-750	550-600	400-600	300-900	1200-1400	700	600
Arrivals (Qtl)	28260	15000	33000	6000	10000	-	-

(Source: Agriwatch)





14 Dec. 2015

Potato Prices in major markets - Wholesale vs. Retail as on 11 Dec. 2015

POTATO-Wholesale and Retail Prices						
Centre	Wholesale Prices (Rs./Qtl)	Retail Prices (Rs./Qtl)				
Centre	11-Dec-15	11-Dec-15				
DELHI	675	1800				
LUCKNOW	1000	1200				
AHMEDABAD	1030	1200				
BHOPAL	1200	1500				
MUMBAI	1000	2000				
JAIPUR	200	800				
BHUBANESHWAR	760	1100				
KOLKATA	850	1100				
HYDERABAD	1800	2000				
BENGALURU	1600	2000				
TRIVANDRUM	3800	4200				
CHENNAI	1000	1800				

(Source: Consumer Affairs)

Disclaimer

The information contained in this document has been compiled by Agriwatch from sources believed to be reliable, such as NHB, Agmarknet, etc. and directly from traders in mandis. However, users of this data are requested to use the information with due caution and crosscheck with other sources. This document is not, and should not be construed as an offer to sell or buy any commodities. This document may not be reproduced, distributed or published without the express consent of SFAC



