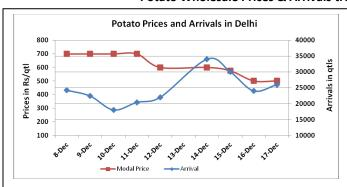
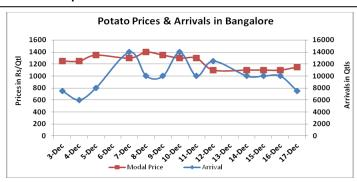
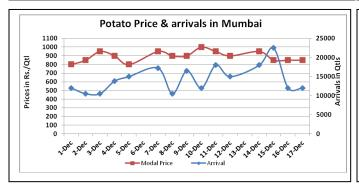
Potato Fundamentals:

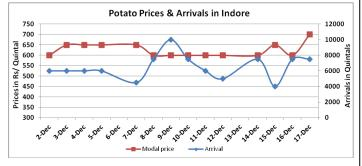
- In West Bengal, sowing is completed but it is delayed by approximately 10 days due to unfavorable weather conditions during sowing time. Also production may get affected due to unfavorable weather condition. Traders are expecting area to be 4%-5% lower compared to corresponding year.
- In West Bengal, Hybrid potato or "Kachha Aloo" is expected to arrive in market from December last. Approximately 4-5% stock is still available in cold storages.
- In U.P, Rabi sowing is almost similar to previous year but climatic conditions are not at par and may affect the production but situation is expected to be cleared after mid January.
- Fresh crop is available in market from Punjab, U.P, M.P and Bihar. Maximum arrival is coming from Punjab and smaller quantity of early fresh crop is coming from U.P and Bihar.

Potato Wholesale Prices & Arrivals trend in Consumption Centers









(Source: AGRIWATCH)

Note: The above graph is made on data collected by Agriwatch through private sources because Agmarknet data are not consistent and lots of gaps in reporting.

Potato Prices & Arrivals in major Mandis as on 17.Dec.2015

Mandis	Khandauli	Farrukhabad	Kanpur	Indore	Bangalore	Tarkeshwar (W.B)	Burdwan (W.B)
Price (Rs./Qtl)	500-600	500-500	300-600	500-900	1000-1300	760	640
Arrivals (Qtl)	19800	22500	40500	7500	7500	-	-

Potato Prices & Arrivals in major Mandis as on 16.Dec.2015

	Mandis	Khandauli	Farrukhabad	Kanpur	Indore	Bangalore	Tarkeshwar(W.B)	Burdwan (W.B
ı	Price (Rs./Qtl)	560-600	450-500	400-600	300-900	1000-1200	760	640
	Arrivals (Qtl)	18900	37500	35250	7500	10000	-	1

(Source: Agriwatch)





18 Dec. 2015

Potato Prices in major markets - Wholesale vs. Retail as on 17 Dec. 2015

POTATO-Wholesale and Retail Prices						
Centre	Wholesale Prices (Rs./Qtl)	Retail Prices (Rs./Qtl)				
Centre	17-Dec-15	17-Dec-15				
DELHI	638	1700				
LUCKNOW	800	1200				
AHMEDABAD	1030	1200				
BHOPAL	1200	1500				
MUMBAI	1000	2000				
JAIPUR	200	800				
BHUBANESHWAR	850	1200				
KOLKATA	850	1100				
HYDERABAD	1800	2000				
BENGALURU	1600	2000				
TRIVANDRUM	3200	3500				
CHENNAI	1000	1700				

(Source: Consumer Affairs)

Disclaimer

The information contained in this document has been compiled by Agriwatch from sources believed to be reliable, such as NHB, Agmarknet, etc. and directly from traders in mandis. However, users of this data are requested to use the information with due caution and crosscheck with other sources. This document is not, and should not be construed as an offer to sell or buy any commodities. This document may not be reproduced, distributed or published without the express consent of SFAC



