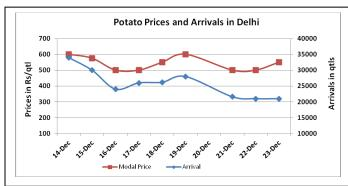
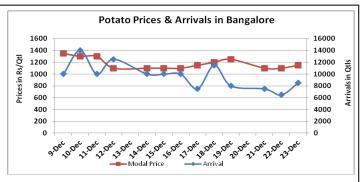
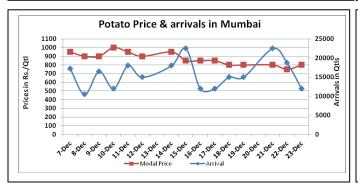
Potato Fundamentals:

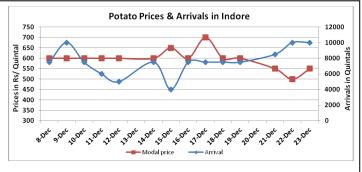
- In West Bengal production may get affected due to unfavorable weather condition. Traders are expecting area to be 4%-5% lower compared to corresponding year.
- In West Bengal, Hybrid potato or "Kachha Aloo" is expected to arrive in market from December last. Approximately 4-5% stock is still available in cold storages.
- In U.P, Rabi sowing is almost similar to previous year but climatic conditions are not at par and may affect the production but situation is expected to be cleared after mid January.
- Fresh crop is available in market from Punjab, U.P, M.P and Bihar. Maximum arrival is coming from Punjab and smaller quantity of early fresh crop is coming from U.P and Bihar.
- In M.P, approximately 80% crop of the total production is of processing variety. Fresh crop has started arriving in market and varieties arriving in market are Atlanta, FC3 and 1533.

Potato Wholesale Prices & Arrivals trend in Consumption Centers









(Source: AGRIWATCH)

Note: The above graph is made on data collected by Agriwatch through private sources because Agmarknet data are not consistent and lots of gaps in reporting.

Potato Prices & Arrivals in major Mandis as on 23.Dec.2015

Mandis	Khandauli	Farrukhabad	Kanpur	Indore	Bangalore	Tarkeshwar (W.B)	Burdwan (W.B)
Price (Rs./Qtl)	600-625	480-525	300-650	300-800	1000-1300	800	660
Arrivals (Qtl)	13680	18750	27750	10000	8500	-	-

Potato Prices & Arrivals in major Mandis as on 22.Dec.2015

		•					
Mandis	Khandauli	Farrukhabad	Kanpur	Indore	Bangalore	Tarkeshwar(W.B)	Burdwan (W.B
Price (Rs./Qtl)	500-550	480-500	300-600	300-700	1000-1200	800	660
Arrivals (Qtl)	10260	15000	27750	10000	6500	-	-

(Source: Agriwatch)





24 Dec. 2015

Potato Prices in major markets - Wholesale vs. Retail as on 23 Dec. 2015

POTATO-Wholesale and Retail Prices						
Centre	Wholesale Prices (Rs./Qtl)	Retail Prices (Rs./Qtl)				
Centre	23-Dec-15	23-Dec-15				
DELHI	500	1400				
LUCKNOW	NR	NR				
AHMEDABAD	1200	1200				
BHOPAL	800	1000				
MUMBAI	1000	2000				
JAIPUR	200	800				
BHUBANESHWAR	850	1200				
KOLKATA	850	1100				
HYDERABAD	1800	2000				
BENGALURU	1600	2000				
TRIVANDRUM	NR	NR				
CHENNAI	1000	2100				

(Source: Consumer Affairs)

Disclaime

The information contained in this document has been compiled by Agriwatch from sources believed to be reliable, such as NHB, Agmarknet, etc. and directly from traders in mandis. However, users of this data are requested to use the information with due caution and crosscheck with other sources. This document is not, and should not be construed as an offer to sell or buy any commodities. This document may not be reproduced, distributed or published without the express consent of SFAC



