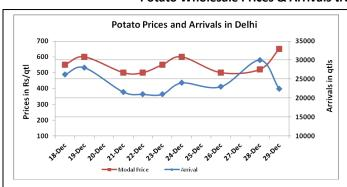
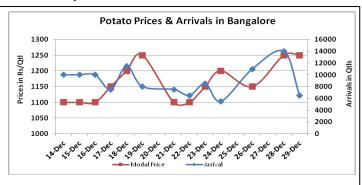
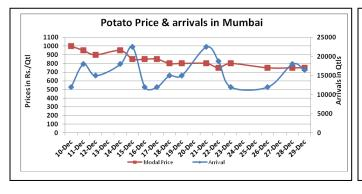
Potato Fundamentals:

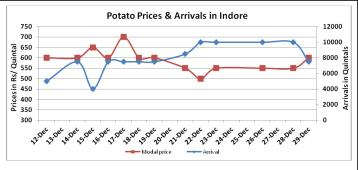
- In U.P, Rabi sowing is expected to be 6.23 lakh hectares which is almost similar to corresponding year.
 Yield is expected to be lower than last year because of unfavorable weather condition during time of sowing.
- In West Bengal, traders are expecting area to be 5-10%% lower compared to corresponding year. Last year total sown area was 4.7 lakh hectares.
- In West Bengal, approximately 2%-3% of stored potato is still in cold storages. Also Hybrid potato or "Kachha Aloo" has started arriving in market.
- In Delhi, modal Prices are trading at Rs 565/ quintal compared to Corresponding year's Rs 893/ quintal during same period.
- All India Rabi production for 2016 is expected to be 5%-10% lesser than last year .Last year total rabi production was approximately 43.6 million tons.

Potato Wholesale Prices & Arrivals trend in Consumption Centers









(Source: AGRIWATCH)

Note: The above graph is made on data collected by Agriwatch through private sources because Agmarknet data are not consistent and lots of gaps in reporting.

Potato Prices & Arrivals in major Mandis as on 29.Dec.2015

Mandis	Khandauli	Farrukhabad	Kanpur	Indore	Bangalore	Tarkeshwar (W.B)	Burdwan (W.B)
Price (Rs./Qtl)	500-550	450-500	300-600	300-900	1000-1500	820	720
Arrivals (Qtl)	13500	30000	33750	7500	6500	-	-

Potato Prices & Arrivals in major Mandis as on 28.Dec.2015

		•					
Mandis	Khandauli	Farrukhabad	Kanpur	Indore	Bangalore	Tarkeshwar(W.B)	Burdwan (W.B
Price (Rs./Qtl)	500-550	450-500	400-700	300-800	1200-1300	800	700
Arrivals (Qtl)	12600	30000	26250	10000	14000	-	-

(Source: Agriwatch)





30 Dec. 2015

Potato Prices in major markets - Wholesale vs. Retail as on 29 Dec. 2015

POTATO-Wholesale and Retail Prices						
Centre	Wholesale Prices (Rs./Qtl)	Retail Prices (Rs./Qtl)				
Centre	29-Dec-15	29-Dec-15				
DELHI	525	1300				
LUCKNOW	800	1000				
AHMEDABAD	1200	1400				
BHOPAL	800	1000				
MUMBAI	1100	2000				
JAIPUR	200	800				
BHUBANESHWAR	850	1200				
KOLKATA	850	1100				
HYDERABAD	1800	2000				
BENGALURU	NR	NR				
TRIVANDRUM	2700	2900				
CHENNAI	1000	1800				

(Source: Consumer Affairs)

Disclaime

The information contained in this document has been compiled by Agriwatch from sources believed to be reliable, such as NHB, Agmarknet, etc. and directly from traders in mandis. However, users of this data are requested to use the information with due caution and crosscheck with other sources. This document is not, and should not be construed as an offer to sell or buy any commodities. This document may not be reproduced, distributed or published without the express consent of SFAC



