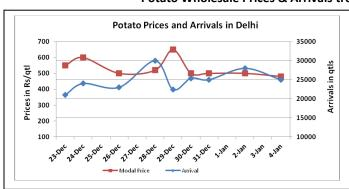
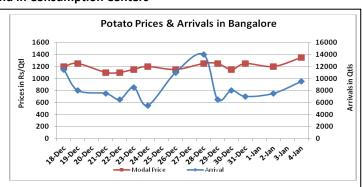
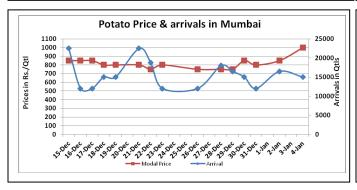
#### **Potato Fundamentals:**

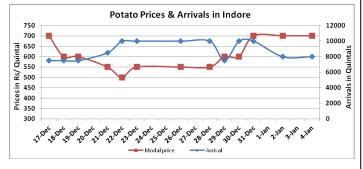
- All India Rabi production for 2016 is expected to be 5%-10% lesser than last year .Last year total rabi production was approximately 43.6 million tons.
- In U.P, Rabi sowing is expected to be 6.23 lakh hectares which is almost similar to corresponding year.
  Yield is expected to be lower than last year because of unfavorable weather condition during time of sowing.
- In West Bengal, traders are expecting area to be 5-10% lower compared to corresponding year. Last year total sown area was 4.7 lakh hectares.
- In Delhi, modal prices of potato are trading near Rs 500/ quintal compared to corresponding year's Rs 623/qtl during same period.

### Potato Wholesale Prices & Arrivals trend in Consumption Centers









(Source: AGRIWATCH)

Note: The above graph is made on data collected by Agriwatch through private sources because Agmarknet data are not consistent and lots of gaps in reporting.

## Potato Prices & Arrivals in major Mandis as on 04.Jan.2016

Mandis	Khandauli	Farrukhabad	Kanpur	Indore	Bangalore	Tarkeshwar (W.B)	Burdwan (W.B)
Price (Rs./Qtl)	500-550	400-450	300-550	500-900	1300-1400	900	800
Arrivals (Qtl)	10800	22500	18000	8000	9500	-	-

#### Potato Prices & Arrivals in major Mandis as on 02.Jan.2016

Mandis	Khandauli	Farrukhabad	Kanpur	Indore	Bangalore	Tarkeshwar(W.B)	Burdwan (W.B
Price (Rs./Qtl)	500-550	400-450	400-600	500-900	1000-1400	Closed	Closed
Arrivals (Qtl)	12600	45000	18750	8000	7500	-	-

(Source: Agriwatch)





# **Market Intelligence System**

# Daily Potato Report 05 Jan. 2016

Potato Prices in major markets - Wholesale vs. Retail as 02 Jan 2016

POTATO-Wholesale and Retail Prices						
Centre	Wholesale Prices (Rs./Qtl)	Retail Prices (Rs./Qtl)				
Centre	02.Jan.2016	02.Jan.2016				
DELHI	525	1300				
LUCKNOW	800	1000				
AHMEDABAD	1200	1400				
BHOPAL	1000	1200				
MUMBAI	850	1800				
JAIPUR	200	800				
BHUBANESHWAR	980	1200				
KOLKATA	850	1100				
HYDERABAD	1800	2000				
BENGALURU	1600	2000				
TRIVANDRUM	2700	2900				
CHENNAI	1200	2100				

(Source: Consumer Affairs)

#### Disclaimer

The information contained in this document has been compiled by Agriwatch from sources believed to be reliable, such as NHB, Agmarknet, etc. and directly from traders in mandis. However, users of this data are requested to use the information with due caution and crosscheck with other sources. This document is not, and should not be construed as an offer to sell or buy any commodities. This document may not be reproduced, distributed or published without the express consent of SFAC



