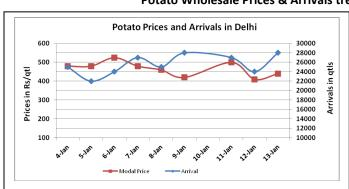
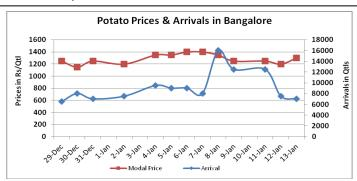
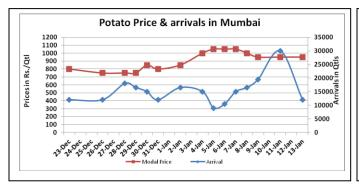
Potato Fundamentals:

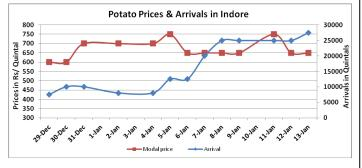
- In Pune, crop is arriving in market from local region and Punjab. Prices are trading in the range of Rs 800-Rs 1400/ quintal and local crop is fetching maximum price.
- In Delhi, modal Prices are trading at Rs 480/ quintal compared to Corresponding year's Rs 600/ quintal during same period.
- In M.P, fresh crop is arriving in market from local region. In M.P, approximately 80% of the crop grown is of processing variety.
- All India Rabi production for 2016 is expected to be 10% lesser than last year .Last year total Rabi production was approximately 43.6 million tons.

Potato Wholesale Prices & Arrivals trend in Consumption Centers









(Source: AGRIWATCH)

Note: The above graph is made on data collected by Agriwatch through private sources because Agmarknet data are not consistent and lots of gaps in reporting.

Potato Prices & Arrivals in major Mandis as on 13.Jan.2016

Mandis	Khandauli	Farrukhabad	Kanpur	Indore	Bangalore	Tarkeshwar (W.B)	Burdwan (W.B)
Price (Rs./Qtl)	400-450	350-375	300-500	300-1000	1200-1400	840	740
Arrivals (Qtl)	10440	22500	21000	27500	7000	-	-

Potato Prices & Arrivals in major Mandis as on 12.Jan.2016

Mandis	Khandauli	Farrukhabad	Kanpur	Indore	Bangalore	Tarkeshwar(W.B)	Burdwan (W.B
Price (Rs./Qtl)	450-500	400-425	300-500	300-1000	1100-1300	840	740
Arrivals (Qtl)	12060	18750	21750	25000	7500	-	-

(Source: Agriwatch)





Market Intelligence System

Daily Potato Report 14 Jan. 2016

Potato Prices in major markets - Wholesale vs. Retail as 13 Jan 2016

POTATO-Wholesale and Retail Prices						
Centre	Wholesale Prices (Rs./Qtl)	Retail Prices (Rs./Qtl)				
Centre	13.Jan.2016	13.Jan.2016				
DELHI	475	1300				
LUCKNOW	700	800				
AHMEDABAD	1200	1400				
BHOPAL	1000	1200				
MUMBAI	800	1900				
JAIPUR	400	900				
BHUBANESHWAR	900	1200				
KOLKATA	850	1100				
HYDERABAD	1800	2000				
BENGALURU	1600	2000				
TRIVANDRUM	2700	2900				
CHENNAI	1200	1900				

(Source: Consumer Affairs)

Disclaimer

The information contained in this document has been compiled by Agriwatch from sources believed to be reliable, such as NHB, Agmarknet, etc. and directly from traders in mandis. However, users of this data are requested to use the information with due caution and crosscheck with other sources. This document is not, and should not be construed as an offer to sell or buy any commodities. This document may not be reproduced, distributed or published without the express consent of SFAC



