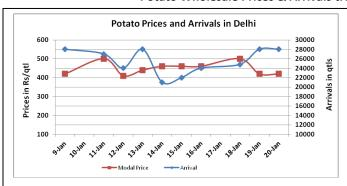
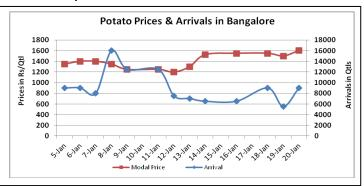
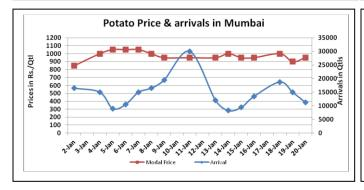
Potato Fundamentals:

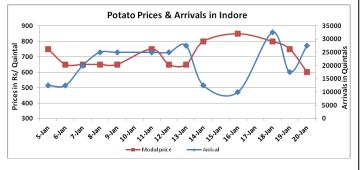
- In Delhi, modal Prices are trading at Rs 480/ quintal compared to Corresponding year's Rs 600/ quintal during same period.
- In U.P, Rabi area is expected to be less by 5-10% compared to corresponding year's area 6.23 lakh
 hectares. According to trade sources production is expected to be low because of unfavorable weather
 conditions.
- In West Bengal, Hybrid potato or "Kachha Aloo" is arriving in market which is delayed by 10-15 days. But according to trade sources this crop is less due to lower sowing because of low prices during time of sowing. Yield is also low of Hybrid potato because of unfavorable weather conditions.
- In M.P, fresh crop is arriving in market from local region. In M.P, approximately 80% of the crop grown is of processing variety.

Potato Wholesale Prices & Arrivals trend in Consumption Centers









(Source: AGRIWATCH)

Note: The above graph is made on data collected by Agriwatch through private sources because Agmarknet data are not consistent and lots of gaps in reporting.

Potato Prices & Arrivals in major Mandis as on 20.Jan.2016

Mandis	Khandauli	Farrukhabad	Kanpur	Indore	Bangalore	Tarkeshwar (W.B)	Burdwan (W.B)
Price (Rs./Qtl)	400-450	400-450	300-550	300-900	1500-1700	640	590
Arrivals (Qtl)	8460	9000	9750	27500	9000	-	-

Potato Prices & Arrivals in major Mandis as on 19.Jan.2016

Mandis	Khandauli	Farrukhabad	Kanpur	Indore	Bangalore	Tarkeshwar(W.B)	Burdwan (W.B
Price (Rs./Qtl)	400-450	400-450	300-500	500-1000	1300-1700	820	720
Arrivals (Qtl)	9000	10500	18750	17500	5500	-	-

(Source: Agriwatch)





Potato Prices in major markets - Wholesale vs. Retail as 20 Jan 2016

POTATO-Wholesale and Retail Prices				
Combra	Wholesale Prices (Rs./Qtl)	Retail Prices (Rs./Qtl) 20.Jan.2016		
Centre	20.Jan.2016			
DELHI	475	1300		
LUCKNOW	700	800		
AHMEDABAD	1200	1400		
BHOPAL	1000	1200		
MUMBAI	1150	2000		
JAIPUR	350	900		
BHUBANESHWAR	860	1200		
KOLKATA	700	1000		
HYDERABAD	1800	2000		
BENGALURU	1600	2000		
TRIVANDRUM	2700	2900		
CHENNAI	1400	2100		

(Source: Consumer Affairs)

Disclaime

The information contained in this document has been compiled by Agriwatch from sources believed to be reliable, such as NHB, Agmarknet, etc. and directly from traders in mandis. However, users of this data are requested to use the information with due caution and crosscheck with other sources. This document is not, and should not be construed as an offer to sell or buy any commodities. This document may not be reproduced, distributed or published without the express consent of SFAC



