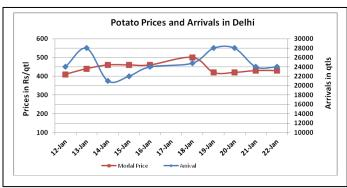
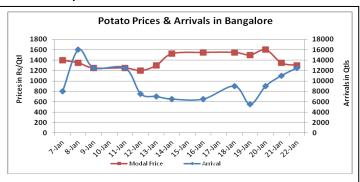
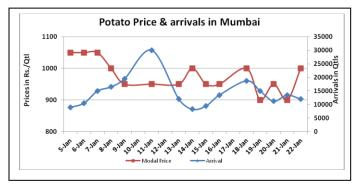
Potato Fundamentals:

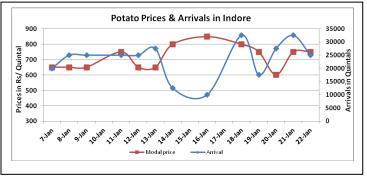
- In U.P, Rabi area is expected to be less by 5-10% compared to corresponding year's area 6.23 lakh
 hectares. According to trade sources production is expected to be low because of unfavorable weather
 conditions.
- In Bihar, Rabi sowing is in 3.12 lakh hectares which is similar to corresponding year. Fresh crop is arriving in market from local districts (Purina and Begusarai), U.P and Punjab.
- In M.P, rabi sowing is similar to previous year which is 1.11 lakh hectares. Fresh crop is arriving in market from local region. In M.P, approximately 80% of the crop grown is of processing variety
- In major producing regions loading in cold storage are expected to start after 20th Feb 2016 and continues till mid of April depending upon the region.

Potato Wholesale Prices & Arrivals trend in Consumption Centers









(Source: AGRIWATCH)

Note: The above graph is made on data collected by Agriwatch through private sources because Agmarknet data are not consistent and lots of gaps in reporting.

Potato Prices & Arrivals in major Mandis as on 22.Jan.2016

Mandis	Khandauli	Farrukhabad	Kanpur	Indore	Bangalore	Tarkeshwar (W.B)	Burdwan (W.B)
Price (Rs./Qtl)	400-450	350-360	300-500	500-1000	1200-1400	670	600
Arrivals (Qtl)	11160	18750	26250	25000	12500	-	-

Potato Prices & Arrivals in major Mandis as on 21.Jan.2016

		•					
Mandis	Khandauli	Farrukhabad	Kanpur	Indore	Bangalore	Tarkeshwar(W.B)	Burdwan (W.B
Price (Rs./Qtl)	400-450	380-410	300-500	500-1000	1300-1400	670	600
Arrivals (Qtl)	9360	15000	18750	32500	11000	-	-

(Source: Agriwatch)





Potato Prices in major markets - Wholesale vs. Retail as 22 Jan 2016

POTATO-Wholesale and Retail Prices					
Centre	Wholesale Prices (Rs./Qtl)	Retail Prices (Rs./Qtl)			
Centre	22.Jan.2016	22.Jan.2016			
DELHI	450	1300			
LUCKNOW	700	800			
AHMEDABAD	1200	1400			
BHOPAL	1000	1200			
MUMBAI	1250	2000			
JAIPUR	400	900			
BHUBANESHWAR	860	1200			
KOLKATA	700	1000			
HYDERABAD	1800	2000			
BENGALURU	1600	2000			
TRIVANDRUM	2700	2900			
CHENNAI	1000	1600			

(Source: Consumer Affairs)

Disclaime

The information contained in this document has been compiled by Agriwatch from sources believed to be reliable, such as NHB, Agmarknet, etc. and directly from traders in mandis. However, users of this data are requested to use the information with due caution and crosscheck with other sources. This document is not, and should not be construed as an offer to sell or buy any commodities. This document may not be reproduced, distributed or published without the express consent of SFAC



