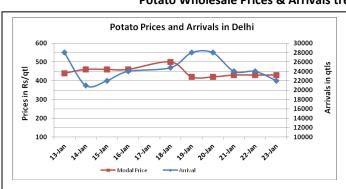
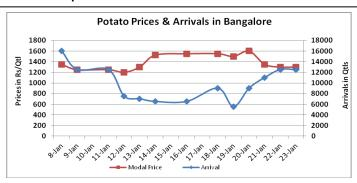
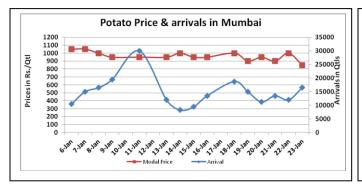
Potato Fundamentals:

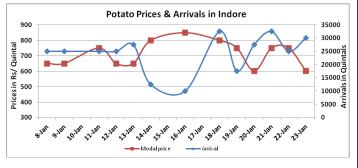
- In U.P, Rabi area is expected to be less by 5-10% compared to corresponding year's area 6.23 lakh hectares.
- In West Bengal, Rabi crop is expected to be less by 5-7% compared to corresponding year's area of 4.7 lakh hectares. Weather is also not favorable for crop which may affect rabi yield.
- In M.P, fresh crop is arriving in market from local region. In M.P, approximately 80% of the crop grown is of processing variety.
- In major producing regions loading in cold storages is expected to start after 20th Feb 2016 and continues till mid of April depending upon the region.

Potato Wholesale Prices & Arrivals trend in Consumption Centers









(Source: AGRIWATCH)

Note: The above graph is made on data collected by Agriwatch through private sources because Agmarknet data are not consistent and lots of gaps in reporting.

Potato Prices & Arrivals in major Mandis as on 23.Jan.2016

Mandis	Khandauli	Farrukhabad	Kanpur	Indore	Bangalore	Tarkeshwar (W.B)	Burdwan (W.B)
Price (Rs./Qtl)	350-450	350-360	300-500	300-900	1200-1400	Closed	Closed
Arrivals (Qtl)	9720	15000	18750	30000	12500	Closed	Closed

Potato Prices & Arrivals in major Mandis as on 22.Jan.2016

Mandis	Khandauli	Farrukhabad	Kanpur	Indore	Bangalore	Tarkeshwar(W.B)	Burdwan (W.B
Price (Rs./Qtl)	400-450	350-360	300-500	500-1000	1200-1400	670	600
Arrivals (Qtl)	11160	18750	26250	25000	12500	-	-

(Source: Agriwatch)





Market Intelligence System

Daily Potato Report 25 Jan. 2016

Potato Prices in major markets - Wholesale vs. Retail as 22 Jan 2016

POTATO-Wholesale and Retail Prices						
Centre	Wholesale Prices (Rs./Qtl)	Retail Prices (Rs./Qtl)				
Centre	22.Jan.2016	22.Jan.2016				
DELHI	450	1300				
LUCKNOW	700	800				
AHMEDABAD	1200	1400				
BHOPAL	1000	1200				
MUMBAI	1250	2000				
JAIPUR	400	900				
BHUBANESHWAR	860	1200				
KOLKATA	700	1000				
HYDERABAD	1800	2000				
BENGALURU	1600	2000				
TRIVANDRUM	2700	2900				
CHENNAI	1000	1600				

(Source: Consumer Affairs)

Disclaimer

The information contained in this document has been compiled by Agriwatch from sources believed to be reliable, such as NHB, Agmarknet, etc. and directly from traders in mandis. However, users of this data are requested to use the information with due caution and crosscheck with other sources. This document is not, and should not be construed as an offer to sell or buy any commodities. This document may not be reproduced, distributed or published without the express consent of SFAC



