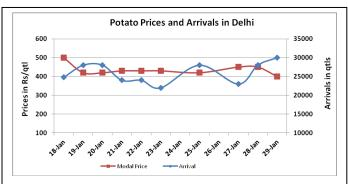
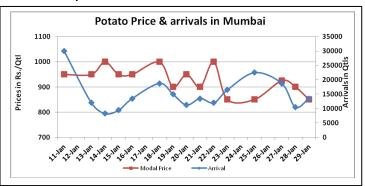
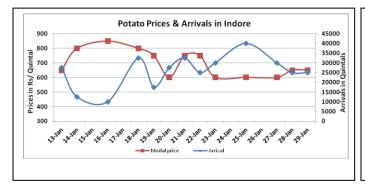
Potato Fundamentals:

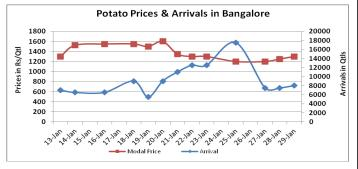
- In W.B, Rabi acreage is expected to be approximately 5% lower compared to corresponding year area. Yield is expected to be lower which may result into lower production.
- In U.P, Rabi area is expected to be less by 5-10% compared to corresponding year's area 6.23 lakh hectares. Production is expected to be approx 15% lower compared to last year which may increase further dependent on weather for next one week.
- In major producing regions loading in cold storages is expected to start after 20th Feb 2016 and continues till mid of April depending upon the region.
- Fresh crop is arriving in market from Punjab, U.P, M.P and West Bengal. According to trade sources potato production is expected to be lower this year due to lesser area and unfavorable weather condition in producing regions.

Potato Wholesale Prices & Arrivals trend in Consumption Centers









(Source: AGRIWATCH)

Note: The above graph is made on data collected by Agriwatch through private sources because Agmarknet data are not consistent and lots of gaps in reporting.

Potato Prices & Arrivals in major Mandis as on 29.Jan.2016

| Mandis | Khandauli | Farrukhabad | Kanpur | Indore | Bangalore | Tarkeshwar (W.B) | Burdwan (W.B) |
|-----------------|-----------|-------------|---------|----------|-----------|------------------|---------------|
| Price (Rs./Qtl) | NR | 400-500 | 300-500 | 300-1000 | 1200-1400 | 680 | 600 |
| Arrivals (Qtl) | NR | 15000 | 24750 | 25000 | 8000 | - | - |

Potato Prices & Arrivals in major Mandis as on 28.Jan.2016

| Mandis | Khandauli | Farrukhabad | Kanpur | Indore | Bangalore | Tarkeshwar(W.B) | Burdwan (W.B |
|-----------------|-----------|-------------|---------|----------|-----------|-----------------|--------------|
| Price (Rs./Qtl) | NR | 350-450 | 300-500 | 300-1000 | 1200-1300 | 680 | 600 |
| Arrivals (Qtl) | NR | 7500 | 18750 | 25000 | 7500 | - | - |







Potato Prices in major markets - Wholesale vs. Retail as 28 Jan 2016

| POTATO-Wholesale and Retail Prices | | | | | | |
|------------------------------------|----------------------------|-------------------------|--|--|--|--|
| Centre | Wholesale Prices (Rs./Qtl) | Retail Prices (Rs./Qtl) | | | | |
| Centre | 29.Jan.2016 | 29.Jan.2016 | | | | |
| DELHI | 475 | 1300 | | | | |
| LUCKNOW | 700 | 800 | | | | |
| AHMEDABAD | 1200 | 1400 | | | | |
| BHOPAL | 1000 | 1200 | | | | |
| MUMBAI | 1050 | 2000 | | | | |
| JAIPUR | 400 | 900 | | | | |
| BHUBANESHWAR | 800 | 1100 | | | | |
| KOLKATA | 700 | 1000 | | | | |
| HYDERABAD | 1800 | 2000 | | | | |
| BENGALURU | NR | NR | | | | |
| TRIVANDRUM | 2700 | 2900 | | | | |
| CHENNAI | 1000 | 1600 | | | | |

(Source: Consumer Affairs)

Disclaime

The information contained in this document has been compiled by Agriwatch from sources believed to be reliable, such as NHB, Agmarknet, etc. and directly from traders in mandis. However, users of this data are requested to use the information with due caution and crosscheck with other sources. This document is not, and should not be construed as an offer to sell or buy any commodities. This document may not be reproduced, distributed or published without the express consent of SFAC



