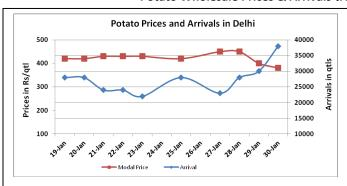
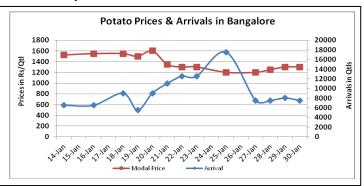
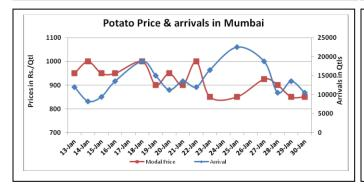
#### **Potato Fundamentals:**

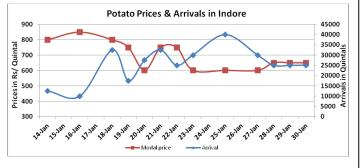
- In M.P, fresh crop is arriving in market from local region. In M.P, approximately 80% of the crop grown is of processing variety.
- In major producing regions loading in cold storages is expected to start after 20<sup>th</sup> Feb 2016 and continues till mid of April depending upon the region.
- Fresh crop is arriving in market from Punjab, U.P, M.P and West Bengal. According to trade sources potato production is expected to be lower this year in major producing regions due to lesser area and unfavorable weather condition in producing regions.
- In Delhi, potatoes are arriving in market from U.P, Punjab and Himanchal Pradesh. Prices are trading in the range of Rs 300-Rs 600/ quintal."LR" variety from Punjab is fetching maximum prices of Rs 600/ quintal.

#### Potato Wholesale Prices & Arrivals trend in Consumption Centers









(Source: AGRIWATCH)

Note: The above graph is made on data collected by Agriwatch through private sources because Agmarknet data are not consistent and lots of gaps in reporting.

## Potato Prices & Arrivals in major Mandis as on 30.Jan.2016

Mandis	Khandauli	Farrukhabad	Kanpur	Indore	Bangalore	Tarkeshwar (W.B)	Burdwan (W.B)
Price (Rs./Qtl)	NR	450-525	300-500	300-1000	1200-1400	Closed	Closed
Arrivals (Qtl)	NR	15000	24000	25000	7500	Closed	Closed

### Potato Prices & Arrivals in major Mandis as on 29.Jan.2016

Mandis	Khandauli	Farrukhabad	Kanpur	Indore	Bangalore	Tarkeshwar(W.B)	Burdwan (W.B
Price (Rs./Qtl)	NR	400-500	300-500	300-1000	1200-1400	680	600
Arrivals (Qtl)	NR	15000	24750	25000	8000	-	-







# Potato Prices in major markets - Wholesale vs. Retail as 28 Jan 2016

POTATO-Wholesale and Retail Prices						
Centre	Wholesale Prices (Rs./Qtl)	Retail Prices (Rs./Qtl)				
Centre	29.Jan.2016	29.Jan.2016				
DELHI	475	1300				
LUCKNOW	700	800				
AHMEDABAD	1200	1400				
BHOPAL	1000	1200				
MUMBAI	1050	2000				
JAIPUR	400	900				
BHUBANESHWAR	800	1100				
KOLKATA	700	1000				
HYDERABAD	1800	2000				
BENGALURU	NR	NR				
TRIVANDRUM	2700	2900				
CHENNAI	1000	1600				

(Source: Consumer Affairs)

#### Disclaime

The information contained in this document has been compiled by Agriwatch from sources believed to be reliable, such as NHB, Agmarknet, etc. and directly from traders in mandis. However, users of this data are requested to use the information with due caution and crosscheck with other sources. This document is not, and should not be construed as an offer to sell or buy any commodities. This document may not be reproduced, distributed or published without the express consent of SFAC



