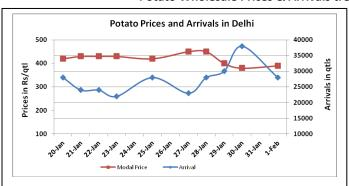
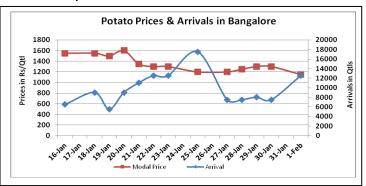
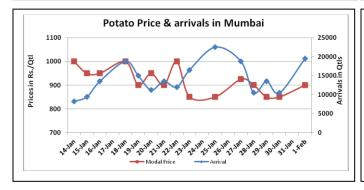
### **Potato Fundamentals:**

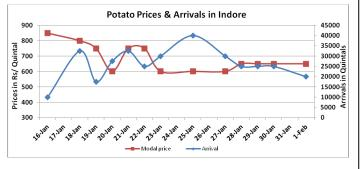
- In W.B, Rabi acreage is expected to be approximately 5% lower compared to corresponding year area. Yield is expected to be lower which may result into lower production.
- In U.P, Rabi area is expected to be less by 5-10% compared to corresponding year's area 6.23 lakh hectares. Production is expected to be approx 15% lower compared to last year which may increase further dependent on weather for next one week.
- In major producing regions loading in cold storages is expected to start after 20<sup>th</sup> Feb 2016 and continues till mid of April depending upon the region.
- Fresh crop is arriving in market from Punjab, U.P, M.P and West Bengal. According to trade sources potato production is expected to be lower this year due to lesser area and unfavorable weather condition in producing regions.

### Potato Wholesale Prices & Arrivals trend in Consumption Centers









(Source: AGRIWATCH)

Note: The above graph is made on data collected by Agriwatch through private sources because Agmarknet data are not consistent and lots of gaps in reporting.

# Potato Prices & Arrivals in major Mandis as on 01.Feb.2016

Mandis	Khandauli	Farrukhabad	Kanpur	Indore	Bangalore	Tarkeshwar (W.B)	Burdwan (W.B)
Price (Rs./Qtl)	400-500	450-550	300-500	300-1000	1000-1300	680	600
Arrivals (Qtl)	2700	22500	24000	20000	12500	-	-

## Potato Prices & Arrivals in major Mandis as on 30.Jan.2016

		•					
Mandis	Khandauli	Farrukhabad	Kanpur	Indore	Bangalore	Tarkeshwar(W.B)	Burdwan (W.B
Price (Rs./Qtl)	NR	450-525	300-500	300-1000	1200-1400	Closed	Closed
Arrivals (Qtl)	NR	15000	24000	25000	7500	Closed	Closed

(Source: Agriwatch)





# Potato Prices in major markets - Wholesale vs. Retail as 01 Feb 2016

POTATO-Wholesale and Retail Prices						
Centre	Wholesale Prices (Rs./Qtl)	Retail Prices (Rs./Qtl)				
Centre	01.Feb.2016	01.Feb.2016				
DELHI	450	1300				
LUCKNOW	NR	NR				
AHMEDABAD	1200	1400				
BHOPAL	1000	1200				
MUMBAI	1250	2000				
JAIPUR	400	900				
BHUBANESHWAR	900	1200				
KOLKATA	700	1000				
HYDERABAD	1800	2000				
BENGALURU	1600	2000				
TRIVANDRUM	2700	2900				
CHENNAI	1000	1700				

(Source: Consumer Affairs)

#### Disclaime

The information contained in this document has been compiled by Agriwatch from sources believed to be reliable, such as NHB, Agmarknet, etc. and directly from traders in mandis. However, users of this data are requested to use the information with due caution and crosscheck with other sources. This document is not, and should not be construed as an offer to sell or buy any commodities. This document may not be reproduced, distributed or published without the express consent of SFAC



