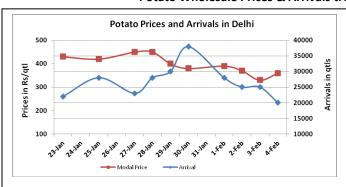
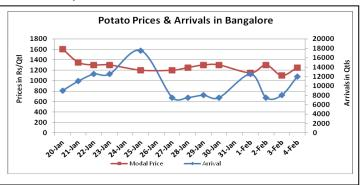
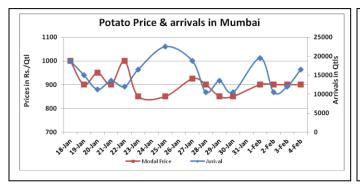
Potato Fundamentals:

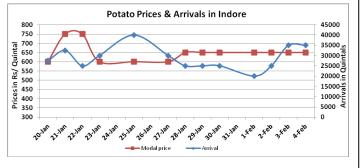
- In Delhi, potato is arriving in market from U.P, Punjab and smaller quantity from Himanchal Pradesh and Haryana. "LR" variety from Punjab is able to fetch maximum price between Rs 480-Rs 600/ quintal.
- In U.P, traders and farmers are expecting rabi yield to be lower by approx 15-20% lower compared to normal yield in U.P which is 24.50 ton/Ha.
- In W.B, Hybrid variety (Phukraj) is arriving in market. According to trade sources yield is lower this year of this "kachha Aloo" because of unfavorable weather conditions.
- In Bihar, potato area is expected to be 5-10% lower than last year. Prices are trading in the range of Rs 600-Rs 750/ quintal.

Potato Wholesale Prices & Arrivals trend in Consumption Centers









(Source: AGRIWATCH)

Note: The above graph is made on data collected by Agriwatch through private sources because Agmarknet data are not consistent and lots of gaps in reporting.

Potato Prices & Arrivals in major Mandis as on 04.Feb.2016

Mandis	Farrukhabad	Kanpur	Indore	Bangalore	Tarkeshwar (W.B)	Burdwan (W.B)
Price (Rs./Qtl)	500-575	300-600	300-1000	1200-1300	700	600
Arrivals (Qtl)	30000	19500	35000	12000	-	•

Potato Prices & Arrivals in major Mandis as on 03.Feb.2016

Mandis	Farrukhabad	Kanpur	Indore	Bangalore	Tarkeshwar(W.B)	Burdwan (W.B
Price (Rs./Qtl)	500-600	350-550	300-1000	1000-1200	700	600
Arrivals (Qtl)	15000	19500	35000	8000	-	-

(Source: Agriwatch)





Potato Prices in major markets - Wholesale vs. Retail as 04 Feb 2016

POTATO-Wholesale and Retail Prices							
Centre	Wholesale Prices (Rs./Qtl)	Retail Prices (Rs./Qtl)					
Centre	04.Feb.2016	04.Feb.2016					
DELHI	425	1300					
LUCKNOW	700	800					
AHMEDABAD	1200	1400					
BHOPAL	1000	1200					
MUMBAI	1100	2000					
JAIPUR	450	900					
BHUBANESHWAR	960	1400					
KOLKATA	700	1000					
HYDERABAD	1800	2000					
BENGALURU	1900	2300					
T.PURAM	2700	2900					
CHENNAI	1000	1600					

(Source: Consumer Affairs)

Disclaimer

The information contained in this document has been compiled by Agriwatch from sources believed to be reliable, such as NHB, Agmarknet, etc. and directly from traders in mandis. However, users of this data are requested to use the information with due caution and crosscheck with other sources. This document is not, and should not be construed as an offer to sell or buy any commodities. This document may not be reproduced, distributed or published without the express consent of SFAC



