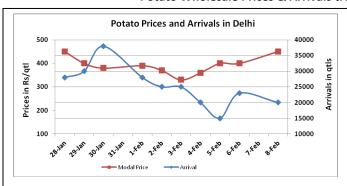
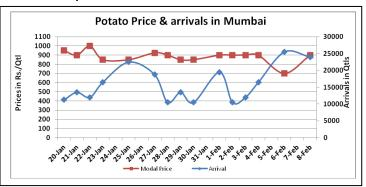
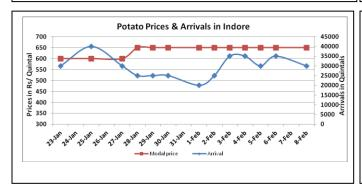
#### **Potato Fundamentals:**

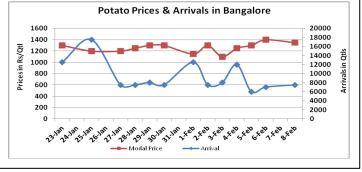
- In U.P, according to traders and farmers rabi yield is expected to be lower by approx 15-20% compared to normal yield in U.P which is 24.50 ton/Ha.
- In West Bengal, traders are expecting area to be 5-10% lower compared to corresponding year's 4.7 Lakh hectares. Presently, hybrid variety (Phukraj)/ "kachha Aloo" is arriving in market and yield is lower this year of this crop because of unfavorable weather conditions.
- In M.P, Rabi sowing is higher than corresponding year 1.11 lakh hectares. But production is expected to be lower this year due to unfavorable weather condition which has affected the yield.
- In Delhi, potato is arriving in market from U.P, Punjab and smaller quantity from Himanchal Pradesh and Haryana. "LR" variety from Punjab is able to fetch maximum price between Rs 480-Rs 600/ quintal..

#### Potato Wholesale Prices & Arrivals trend in Consumption Centers









(Source: AGRIWATCH)

Note: The above graph is made on data collected by Agriwatch through private sources because Agmarknet data are not consistent and lots of gaps in reporting.

# Potato Prices & Arrivals in major Mandis as on 08.Feb.2016

	Mandis	Farrukhabad	Kanpur	Indore	Bangalore	Tarkeshwar (W.B)	Burdwan (W.B)
Pı	rice (Rs./Qtl)	500-600	400-700	300-1000	1300-1400	700	600
Δ	Arrivals (Qtl)	45000	20250	30000	7500	-	-

# Potato Prices & Arrivals in major Mandis as on 06.Feb.2016

Mandis	Farrukhabad	Kanpur	Indore	Bangalore	Tarkeshwar(W.B)	Burdwan (W.B
Price (Rs./Qtl)	500-600	300-600	300-1000	1300-1500	Closed	Closed
Arrivals (Qtl)	45000	19500	35000	7000	Closed	Closed

(Source: Agriwatch)





### Potato Prices in major markets - Wholesale vs. Retail as 08 Feb 2016

POTATO-Wholesale and Retail Prices						
Centre	Wholesale Prices (Rs./Qtl)	Retail Prices (Rs./Qtl)				
Centre	08.Feb.2016	08.Feb.2016				
DELHI	425	1300				
LUCKNOW	700	800				
AHMEDABAD	1200	1400				
BHOPAL	1000	1200				
MUMBAI	1050	2000				
JAIPUR	450	800				
BHUBANESHWAR	880	1200				
KOLKATA	700	1000				
HYDERABAD	1800	2000				
BENGALURU	1900	2300				
T.PURAM	2700	2900				
CHENNAI	1200	2100				

(Source: Consumer Affairs)

#### Disclaimer

The information contained in this document has been compiled by Agriwatch from sources believed to be reliable, such as NHB, Agmarknet, etc. and directly from traders in mandis. However, users of this data are requested to use the information with due caution and crosscheck with other sources. This document is not, and should not be construed as an offer to sell or buy any commodities. This document may not be reproduced, distributed or published without the express consent of SFAC



