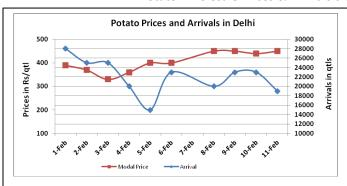
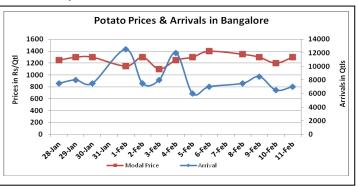
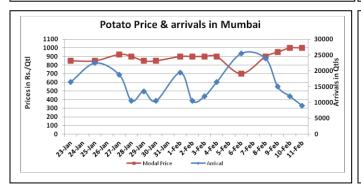
Potato Fundamentals:

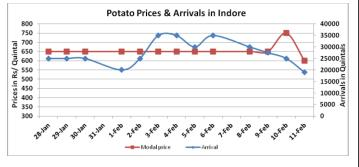
- In Delhi, modal prices are trading near Rs 438/ quintal compared to corresponding year Rs 628/ quintal during same period.
- In West Bengal, hybrid variety (Phukraj)/ "kachha Aloo" is arriving in market and yield is lower this year of this crop because of unfavorable weather conditions. Loading in cold storages is expected to start from 25th February.
- In U.P, traders are expecting lower production this year because of lower rains and unfavorable weather conditions during time of sowing which has affected yield. Loading in cold storages is also expected to be less compared to corresponding year.
- All India rabi production is expected to be 10-15% lesser than corresponding year because of lower yield this year in major producing regions.

Potato Wholesale Prices & Arrivals trend in Consumption Centers









(Source: AGRIWATCH)

Note: The above graph is made on data collected by Agriwatch through private sources because Agmarknet data are not consistent and lots of gaps in reporting.

Potato Prices & Arrivals in major Mandis as on 11.Feb.2016

Mandis	Farrukhabad	Kanpur	Indore	Bangalore	Tarkeshwar (W.B)	Burdwan (W.B)
Price (Rs./Qtl)	500-750	500-750	300-900	1100-1500	700	600
Arrivals (Qtl)	30000	18750	19000	7000	-	•

Potato Prices & Arrivals in major Mandis as on 10.Feb.2016

Ma	ındis	Farrukhabad	Kanpur	Indore	Bangalore	Tarkeshwar(W.B)	Burdwan (W.B
Price (Rs./Qtl)	550-700	500-750	500-1000	1000-1400	700	600
Arriva	als (QtI)	45000	13500	25000	6500	-	-





Market Intelligence System

Daily Potato Report 12 Feb. 2016

(Source: Agriwatch)

Potato Prices in major markets - Wholesale vs. Retail as 11 Feb 2016

POTATO-Wholesale and Retail Prices						
Centre	Wholesale Prices (Rs./Qtl)	Retail Prices (Rs./Qtl)				
Centre	11.Feb.2016	11.Feb.2016				
DELHI	500	1300				
LUCKNOW	700	800				
AHMEDABAD	1200	1400				
BHOPAL	800	900				
MUMBAI	1050	2000				
JAIPUR	450	1000				
BHUBANESHWAR	880	1200				
KOLKATA	650	900				
HYDERABAD	1800	2000				
BENGALURU	1600	2000				
T.PURAM	2700	2900				
CHENNAI	800	1400				

(Source: Consumer Affairs)

Disclaimer

The information contained in this document has been compiled by Agriwatch from sources believed to be reliable, such as NHB, Agmarknet, etc. and directly from traders in mandis. However, users of this data are requested to use the information with due caution and crosscheck with other sources. This document is not, and should not be construed as an offer to sell or buy any commodities. This document may not be reproduced, distributed or published without the express consent of SFAC



