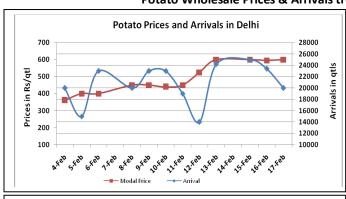
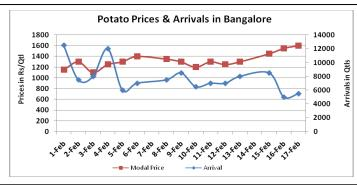
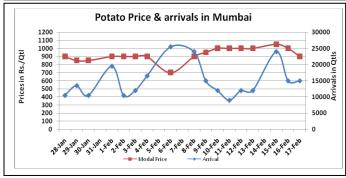
Potato Fundamentals:

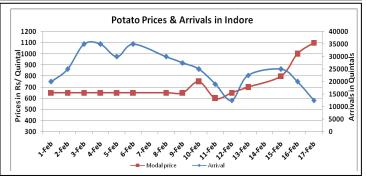
- Mostly firm sentiment witnessed in Potato major spot market on Wednesday. Lower supply supported the prices to move up.
- In U.P, prices are tightening slowly as loading in cold storages has started in smaller quantity but peak loading is expected to start after 25th February.
- In U.P, traders are expecting lower production this year because of lower rains and unfavorable weather conditions during time of sowing which has affected yield.
- In Delhi, modal prices are trading near Rs 595/ quintal compared to corresponding year Rs 628/ quintal during same period.
- In West Bengal, hybrid variety (Phukraj)/ "kachha Aloo" is arriving in market and yield is lower this year of this crop because of unfavorable weather conditions. Loading in cold storages is expected to start from 25th February.

Potato Wholesale Prices & Arrivals trend in Consumption Centers









(Source: AGRIWATCH)

Note: The above graph is made on data collected by Agriwatch through private sources because Agmarknet data are not consistent and lots of gaps in reporting.

Potato Prices & Arrivals in major Mandis as on 17.Feb.2016

Mandis	Farrukhabad	Kanpur	Indore	Bangalore	Tarkeshwar (W.B)	Burdwan (W.B)
Price (Rs./Qtl)	450-600	500-800	500-1300	1500-1700	750	700
Arrivals (Qtl)	45000	21750	12500	5500		

Potato Prices & Arrivals in major Mandis as on 16.Feb.2016

	Mandis	Farrukhabad	Kanpur	Indore	Bangalore	Tarkeshwar(W.B)	Burdwan (W.B
F	Price (Rs./Qtl)	550-900	500-800	500-1200	1500-1600	700	640
	Arrivals (Qtl)	15000	18000	20000	5000	-	-

(Source: Agriwatch)





Potato Prices in major markets - Wholesale vs. Retail as 17 Feb 2016

POTATO-Wholesale and Retail Prices						
Cantus	Wholesale Prices (Rs./Qtl)	Retail Prices (Rs./Qtl)				
Centre	17.Feb.2016	17.Feb.2016				
DELHI	650	1300				
LUCKNOW	700	800				
AHMEDABAD	1200	1400				
BHOPAL	800	900				
MUMBAI	1200	2000				
JAIPUR	450	1000				
BHUBANESHWAR	920	1200				
KOLKATA	650	900				
HYDERABAD	1800	2000				
BENGALURU	1600	2000				
T.PURAM	2500	2700				
CHENNAI	1500	2100				

(Source: Consumer Affairs)

Disclaime

The information contained in this document has been compiled by Agriwatch from sources believed to be reliable, such as NHB, Agmarknet, etc. and directly from traders in mandis. However, users of this data are requested to use the information with due caution and crosscheck with other sources. This document is not, and should not be construed as an offer to sell or buy any commodities. This document may not be reproduced, distributed or published without the express consent of SFAC



