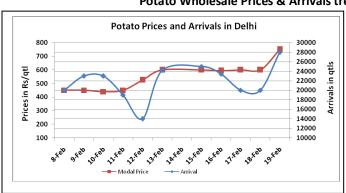
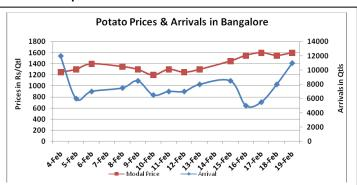
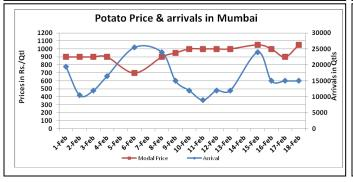
Potato Fundamentals:

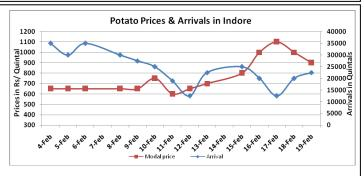
- In U.P, average loading prices in cold storages is Rs 600-Rs 700/ quintal compared to corresponding year's Rs 400-Rs 500/ quintal.
- In U.P, loading in cold storages has started and slowly picking up pace. According to trade sources loading in cold storages is expected to be lower than last year's storage of 115 lakh ton.
- In M.P, rabi crop is expected to be similar to corresponding year. At present in the market, Laukar, Jyoti and Chipsona variety are arriving in market.
- In Delhi, modal prices are trading near Rs 654/ quintal compared to corresponding year Rs 605/ quintal during same period.

Potato Wholesale Prices & Arrivals trend in Consumption Centers









(Source: AGRIWATCH)

Note: The above graph is made on data collected by Agriwatch through private sources because Agmarknet data are not consistent and lots of gaps in reporting.

Potato Prices & Arrivals in major Mandis as on 19.Feb.2016

Mandis	Farrukhabad	Kanpur	Indore	Bangalore	Tarkeshwar (W.B)	Burdwan (W.B)
Price (Rs./Qtl)	600-800	500-800	300-1100	1500-1700	750	700
Arrivals (Qtl)	45000	20250	22500	11000	-	-

Potato Prices & Arrivals in major Mandis as on 18.Feb.2016

Mandis	Farrukhabad	Kanpur	Indore	Bangalore	Tarkeshwar(W.B)	Burdwan (W.B
Price (Rs./Qtl)	650-800	500-800	500-1200	1500-1600	750	700
Arrivals (Qtl)	45000	13500	20000	8000	-	-

(Source: Agriwatch)





Market Intelligence System

Daily Potato Report 20 Feb. 2016

Potato Prices in major markets - Wholesale vs. Retail as 19 Feb 2016

POTATO-Wholesale and Retail Prices						
Combra	Wholesale Prices (Rs./Qtl)	Retail Prices (Rs./Qtl)				
Centre	19.Feb.2016	19.Feb.2016				
DELHI	650	1300				
LUCKNOW	700	800				
AHMEDABAD	1200	1400				
BHOPAL	800	900				
MUMBAI	1050	1800				
JAIPUR	450	1000				
BHUBANESHWAR	900	1200				
KOLKATA	650	900				
HYDERABAD	1800	2000				
BENGALURU	1600	2000				
T.PURAM	2200	2500				
CHENNAI	1200	1800				

(Source: Consumer Affairs)

Disclaime

The information contained in this document has been compiled by Agriwatch from sources believed to be reliable, such as NHB, Agmarknet, etc. and directly from traders in mandis. However, users of this data are requested to use the information with due caution and crosscheck with other sources. This document is not, and should not be construed as an offer to sell or buy any commodities. This document may not be reproduced, distributed or published without the express consent of SFAC



