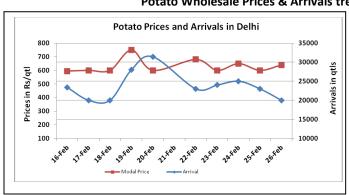
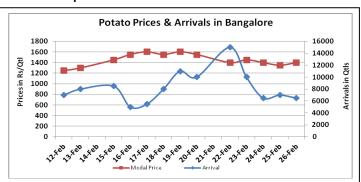
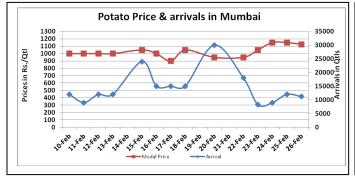
### **Potato Fundamentals:**

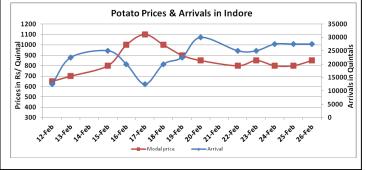
- In West Bengal, cold storages capacity utilization is expected to be approximately 20% lesser than total capacity of 62.52 lakh tons.
- In U.P, loading in cold storages is expected to be approximately 15-20% lower than corresponding year's storage of 115 lakh ton.
- In U.P, loading has started and in couple of days loading in expected to be full Pace. Loading prices are trading in the range of Rs 800-Rs 1000/ qtl compared to corresponding year Rs 500-Rs 600/ quintal during same period.
- In Delhi, modal prices are trading near Rs 630/ quintal compared to corresponding year Rs 530/ quintal during same period.

# **Potato Wholesale Prices & Arrivals trend in Consumption Centers**









(Source: AGRIWATCH)

Note: The above graph is made on data collected by Agriwatch through private sources because Agmarknet data are not consistent and lots of gaps in reporting.

# Potato Prices & Arrivals in major Mandis as on 26.Feb.2016

Mandis	Farrukhabad	Kanpur	Indore	Bangalore	Tarkeshwar (W.B)	Burdwan (W.B)
Price (Rs./Qtl)	500-700	500-850	500-1200	1300-1500	980	880
Arrivals (Qtl)	30000	19500	27500	6500	-	-

## Potato Prices & Arrivals in major Mandis as on 25.Feb.2016

Mandis	Farrukhabad	Kanpur	Indore	Bangalore	Tarkeshwar(W.B)	Burdwan (W.B
Price (Rs./Qtl)	600-800	500-800	500-1100	1200-1500	980	880
Arrivals (Qtl)	45000	24000	27500	7000	-	-

(Source: Agriwatch)





# Potato Prices in major markets - Wholesale vs. Retail as 26 Feb 2016

POTATO-Wholesale and Retail Prices						
Combina	Wholesale Prices (Rs./Qtl)	Retail Prices (Rs./Qtl)				
Centre	26.Feb.2016	26.Feb.2016				
DELHI	700	1400				
LUCKNOW	700	800				
AHMEDABAD	1200	1400				
BHOPAL	800	900				
MUMBAI	1100	1800				
JAIPUR	500	1000				
BHUBANESHWAR	1000	1300				
KOLKATA	NR	NR				
HYDERABAD	1800	2000				
BENGALURU	1600	2000				
T.PURAM	2200	2500				
CHENNAI	900	1400				

(Source: Consumer Affairs)

#### Disclaimer

The information contained in this document has been compiled by Agriwatch from sources believed to be reliable, such as NHB, Agmarknet, etc. and directly from traders in mandis. However, users of this data are requested to use the information with due caution and crosscheck with other sources. This document is not, and should not be construed as an offer to sell or buy any commodities. This document may not be reproduced, distributed or published without the express consent of SFAC



