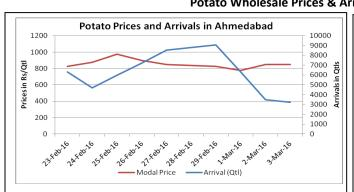
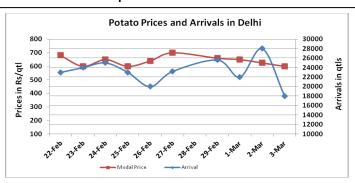
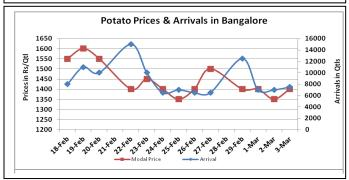
Potato Fundamentals:

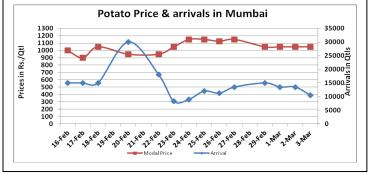
- In U.P, average loading prices in cold storages is Rs 900-Rs 1100/ quintal compared to corresponding year's Rs 400-Rs 500/ quintal.
- In West Bengal, loading price in cold storages are trading near Rs 1000-Rs 1050/ quintal compared to corresponding year Rs 450-Rs 530/ quintal during same period.
- In Bihar, loading is in full pace and prices are trading in the range of Rs 900-Rs 1025/ quintal compared to corresponding year's Rs 600-Rs 650 / quintal during same time.
- In Delhi, modal prices are trading near Rs 650/ quintal compared to Rs 500/ quintal corresponding period of 2015.

Potato Wholesale Prices & Arrivals trend in Consumption Centers









(Source: AGRIWATCH)

Note: The above graph is made on data collected by Agriwatch through private sources because Agmarknet data are not consistent and lots of gaps in reporting.

Potato Prices & Arrivals in major Mandis as on 03.Mar.2016

Mandis	Farrukhabad	Kanpur	Indore	Bangalore	Tarkeshwar (W.B)	Burdwan (W.B)
Price (Rs./Qtl)	400-600	500-650	-	1300-1500	1050	970
Arrivals (Qtl)	33000	33750	-	7500	-	1

Potato Prices & Arrivals in major Mandis as on 02.Mar.2016

Mandis	Farrukhabad	Kanpur	Indore	Bangalore	Tarkeshwar(W.B)	Burdwan (W.B
Price (Rs./Qtl)	400-600	500-700	Closed	1300-1400	1050	970
Arrivals (Qtl)	30000	27750	Closed	7000	-	-

(Source: Agriwatch)





Market Intelligence System

Daily Potato Report

4 March. 2016

Potato Prices in major markets - Wholesale vs. Retail as 03 Mar 2016

POTATO-Wholesale and Retail Prices						
Contro	Wholesale Prices (Rs./Qtl)	Retail Prices (Rs./Qtl)				
Centre	03.Mar.2016	03.Mar.2016				
DELHI	725	1400				
LUCKNOW	700	800				
AHMEDABAD	1200	1400				
BHOPAL	800	900				
MUMBAI	1100	1800				
JAIPUR	500	1000				
BHUBANESHWAR	1100	1400				
KOLKATA	650	900				
HYDERABAD	1800	2000				
BENGALURU	1600	2000				
TRIVANDPURAM	2200	2500				
CHENNAI	1000	1600				

(Source: Consumer Affairs)

Disclaimer

The information contained in this document has been compiled by Agriwatch from sources believed to be reliable, such as NHB, Agmarknet, etc. and directly from traders in mandis. However, users of this data are requested to use the information with due caution and crosscheck with other sources. This document is not, and should not be construed as an offer to sell or buy any commodities. This document may not be reproduced, distributed or published without the express consent of SFAC



