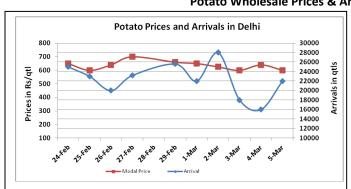
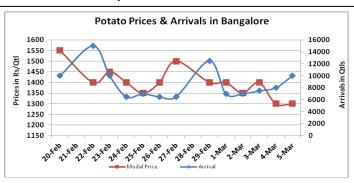
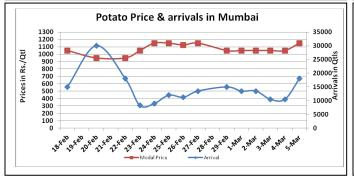
Potato Fundamentals:

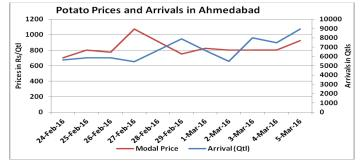
- In U.P, average loading prices in cold storages is Rs 900-Rs 1100/ quintal compared to corresponding year's Rs 400-Rs 500/ quintal.
- In South Bengal, loading in cold storages has started and approximately 25% of loading is done from a total capacity of 62.5 lakh ton.
- In West Bengal, loading price in cold storages are trading near Rs 1000-Rs 1050/ quintal compared to corresponding year Rs 450-Rs 530/ quintal during same period.
- In Bihar, loading is in full pace and prices are trading in the range of Rs 900-Rs 1025/ quintal compared to corresponding year's Rs 600-Rs 650 / quintal during same time.

Potato Wholesale Prices & Arrivals trend in Consumption Centers









(Source: AGRIWATCH)

Note: The above graph is made on data collected by Agriwatch through private sources because Agmarknet data are not consistent and lots of gaps in reporting.

Potato Prices & Arrivals in major Mandis as on 05.Mar.2016

Mandis	Farrukhabad	Kanpur	Indore	Bangalore	Tarkeshwar (W.B)	Burdwan (W.B)
Price (Rs./Qtl)	400-900	500-750	Closed	1200-1400	Closed	Closed
Arrivals (Qtl)	45000	17250	Closed	10000	Closed	Closed

Potato Prices & Arrivals in major Mandis as on 04.Mar.2016

Mandis	Farrukhabad	Kanpur	Indore	Bangalore	Tarkeshwar(W.B)	Burdwan (W.B
Price (Rs./Qtl)	400-550	500-700	Closed	1100-1500	1040	990
Arrivals (Qtl)	35250	34500	Closed	8000	-	-

(Source: Agriwatch)





Market Intelligence System

Daily Potato Report

7 March. 2016

Potato Prices in major markets - Wholesale vs. Retail as 04 Mar 2016

POTATO-Wholesale and Retail Prices						
Contro	Wholesale Prices (Rs./Qtl)	Retail Prices (Rs./Qtl)				
Centre	04.Mar.2016	04.Mar.2016				
DELHI	675	1400				
LUCKNOW	700	800				
AHMEDABAD	1200	1400				
BHOPAL	800	1000				
MUMBAI	1100	1800				
JAIPUR	500	1000				
BHUBANESHWAR	1250	1500				
KOLKATA	850	1100				
HYDERABAD	1800	2000				
BENGALURU	1600	2000				
TRIVANDPURAM	2200	2500				
CHENNAI	800	1400				

(Source: Consumer Affairs)

Disclaimer

The information contained in this document has been compiled by Agriwatch from sources believed to be reliable, such as NHB, Agmarknet, etc. and directly from traders in mandis. However, users of this data are requested to use the information with due caution and crosscheck with other sources. This document is not, and should not be construed as an offer to sell or buy any commodities. This document may not be reproduced, distributed or published without the express consent of SFAC



