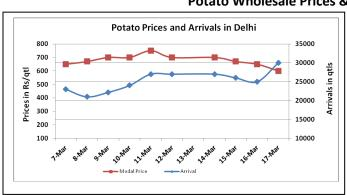
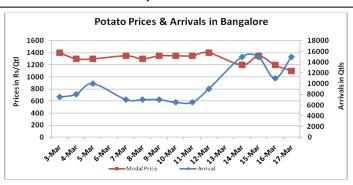
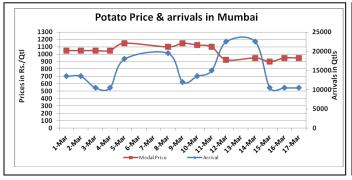
Potato Fundamentals:

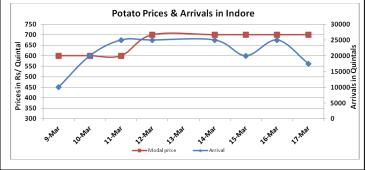
- In U.P, loading in cold storages loading is almost completed with approx 95% capacity utilization as farmers/traders stored their crop in higher expectation of prices amid lower production.
- In West Bengal, traders are expecting approximately 78% of loading in cold storages from a total capacity of 62.5 Lakh tons.
- In West Bengal, fresh crop is expected to continue for next couple of weeks and after that cold storages are expected to open.
- In Bihar so far approximately 90% of cold storages are filled from a total capacity of 11.2 lakh tons. Last year total storage was approximately 10.5 lakh tons.

Potato Wholesale Prices & Arrivals trend in Consumption Centers









(Source: AGRIWATCH)

Note: The above graph is made on data collected by Agriwatch through private sources because Agmarknet data are not consistent and lots of gaps in reporting.

Potato Prices & Arrivals in major Mandis as on 17.Mar.2016

Mandis	Farrukhabad	Khandauli	Indore	Bangalore	Tarkeshwar (W.B)	Burdwan (W.B)
Price (Rs./Qtl)	500-650	600-700	300-1000	1000-1200	1200	1100
Arrivals (Qtl)	15000	7500	17500	15000	-	-

Potato Prices & Arrivals in major Mandis as on 16.Mar.2016

Mandis	Farrukhabad	Khandauli	Indore	Bangalore	Tarkeshwar(W.B)	Burdwan (W.B
Price (Rs./Qtl)	500-650	600-700	500-1100	1100-1300	1200	1120
Arrivals (Qtl)	45000	12500	25000	11000	-	-

(Source: Agriwatch)





Potato Prices in major markets - Wholesale vs. Retail as 17 Mar 2016

POTATO-Wholesale and Retail Prices						
Contro	Wholesale Prices (Rs./Qtl)	Retail Prices (Rs./Qtl)				
Centre	17.Mar.2016	17.Mar.2016				
DELHI	750	1500				
LUCKNOW	700	800				
AHMEDABAD	1200	1400				
BHOPAL	800	1100				
MUMBAI	1100	2000				
JAIPUR	550	900				
BHUBANESHWAR	1300	1600				
KOLKATA	1280	1600				
HYDERABAD	1800	2000				
BENGALURU	1600	2000				
TRIVANDPURAM	2200	2500				
CHENNAI	1000	1500				

(Source: Consumer Affairs)

Disclaimer

The information contained in this document has been compiled by Agriwatch from sources believed to be reliable, such as NHB, Agmarknet, etc. and directly from traders in mandis. However, users of this data are requested to use the information with due caution and crosscheck with other sources. This document is not, and should not be construed as an offer to sell or buy any commodities. This document may not be reproduced, distributed or published without the express consent of SFAC



