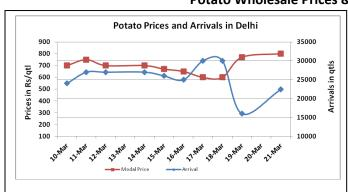
# **Market Intelligence System**

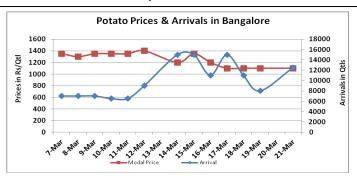
# Daily Potato Report 22 March, 2016

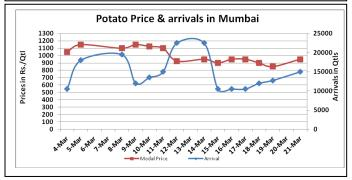
#### **Potato Fundamentals:**

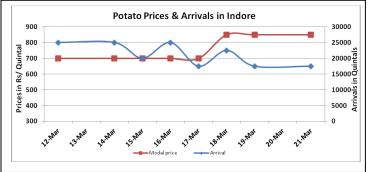
- In U.P, loading in cold storages loading is almost completed with approx 85-90% capacity utilization as farmers/traders stored their crop in higher expectation of prices amid lower production.
- In West Bengal, traders are expecting approximately 78% of loading in cold storages from a total capacity of 62.5 Lakh tons.
- According to trade sources in Punjab, cold storages are loaded by approximately 90% of total capacity utilization. This year loading prices were comparatively higher than last year.
- In Bihar so far approximately 90% of cold storages are filled from a total capacity of 11.2 lakh tons. Last year total storage was approximately 10.5 lakh tons.
- In Delhi, prices have surged up and trading in the range of Rs 700-Rs 900/ quintal due to lower arrival in market.

### **Potato Wholesale Prices & Arrivals trend in Consumption Centers**









(Source: AGRIWATCH)

Note: The above graph is made on data collected by Agriwatch through private sources because Agmarknet data are not consistent and lots of gaps in reporting.

#### Potato Prices & Arrivals in major Mandis as on 21.Mar.2016

Mandis	Farrukhabad	Khandauli	Indore	Bangalore	Tarkeshwar (W.B)	Burdwan (W.B)
Price (Rs./Qtl)	700-850	650-700	500-1100	1000-1200	1200	1100
Arrivals (Qtl)	13500	3500	17500	12500	-	-

#### Potato Prices & Arrivals in major Mandis as on 19.Mar.2016

Mandis	Farrukhabad	Khandauli	Indore	Bangalore	Tarkeshwar(W.B)	Burdwan (W.B
Price (Rs./Qtl)	600-700	500-600	500-1100	1000-1200	Closed	Closed
Arrivals (Qtl)	15000	6000	17500	8000	Closed	Closed

(Source: Agriwatch)





## Potato Prices in major markets – Wholesale vs. Retail as 21 Mar 2016

POTATO-Wholesale and Retail Prices						
Combra	Wholesale Prices (Rs./Qtl)	Retail Prices (Rs./Qtl)				
Centre	21.Mar.2016	21.Mar.2016				
DELHI	725	1500				
LUCKNOW	700	800				
AHMEDABAD	1200	1400				
BHOPAL	800	1200				
MUMBAI	1150	1900				
JAIPUR	600	900				
BHUBANESHWAR	1250	1600				
KOLKATA	1450	1800				
HYDERABAD	1800	2000				
BENGALURU	1600	2000				
TRIVANDPURAM	NR	NR				
CHENNAI	1000	1400				

(Source: Consumer Affairs)

#### Disclaimer

The information contained in this document has been compiled by Agriwatch from sources believed to be reliable, such as NHB, Agmarknet, etc. and directly from traders in mandis. However, users of this data are requested to use the information with due caution and crosscheck with other sources. This document is not, and should not be construed as an offer to sell or buy any commodities. This document may not be reproduced, distributed or published without the express consent of SFAC



